Journal of the Marine Biological Association of the United Kingdom

cambridge.org/mbi

Original Article

Cite this article: Salland N, Smale D (2021). Spatial variation in the structure of overwintering, remnant *Saccorhiza polyschides* sporophytes and their associated assemblages. *Journal of the Marine Biological Association of the United Kingdom* **101**, 639–648. https://doi.org/10.1017/S0025315421000692

Received: 7 May 2021 Revised: 15 September 2021 Accepted: 16 September 2021 First published online: 29 September 2021

Kev words:

Foundation species; holdfast assemblages; kelp communities; microhabitat; *Nerophis lumbriciformis*; nursery ground; pipefish; *Saccorhiza polyschides*

Author for correspondence:

Nora Salland, E-mail: norsal@mba.ac.uk

© The Author(s), 2021. Published by Cambridge University Press on behalf of Marine Biological Association of the United Kingdom. This is an Open Access article, distributed under the terms of the Creative Commons. Attribution licence (https://creative.commons.org/licenses/by/4.0/), which permits unrestricted re-use, distribution, and reproduction in any medium, provided the original work is properly cited.



Spatial variation in the structure of overwintering, remnant *Saccorhiza polyschides* sporophytes and their associated assemblages

Nora Salland^{1,2} and Dan Smale¹

¹The Marine Biological Association of the UK, Citadel Hill, Plymouth PL1 2PB, UK and ²University of Southampton, Ocean and Earth Science, University Road, Southampton SO17 1BJ, UK

Abstract

Understanding the structure and richness of natural communities is a fundamental goal of marine ecology, and foundation species such as large macroalgae have a disproportionate role in structuring biodiversity. However, high-resolution information on assemblages associated with macroalgae is lacking for many species and regions. Saccorhiza polyschides is a warm-temperate kelp with a relatively short lifespan (12-18 months), large thallus and bulbous holdfast offering habitat for diverse assemblages. In the UK, S. polyschides populations are thought to have proliferated recently. Here, we quantified the density and habitat structure provided by S. polyschides along a gradient of wave exposure within Plymouth Sound, and examined the composition and diversity of associated faunal assemblages. Density varied significantly between sites but not by wave exposure, while biometric measurements were generally highly variable. Senescing holdfasts from sporophytes offered valuable habitat, with high abundance and richness of associated assemblages, although these varied markedly between sporophytes and sites. Faunal abundance, taxon richness and diversity were significantly higher at fully exposed sites than at moderately exposed sites. Internal volume of holdfasts was positively correlated with faunal abundance and taxon richness. We recorded more than 27 distinct taxa and up to ~600 individuals within a single holdfast. Taxa included three fish species, including a novel observation of the pipefish Nerophis lumbriciformis. Further work is needed to examine seasonality in habitat structure and associated diversity patterns but our study demonstrates that even remnant holdfasts from decaying sporophytes represent a valuable microhabitat that may provide shelter, protection and food during winter.

Introduction

Large macroalgae, such as kelp species, are dominant foundation organisms along much of the global coastline, where they provide complex biogenic habitat for a high diversity of associated flora and fauna (Steneck *et al.*, 2002; Teagle *et al.*, 2017). However, fine-scale high-resolution information on levels of biodiversity supported by many species in many regions is lacking and, as such, the ecological importance and wider value of habitat-forming macroalgae is often unknown. In particular, patterns of spatiotemporal variability in macroalgal-associated assemblages, and the nature of facilitative interactions between habitat-formers and allied fauna, are poorly resolved in many regions (Smale *et al.*, 2013; Hurd *et al.*, 2014).

Saccorhiza polyschides (Lightfoot) Batters 1902 is a 'pseudo-kelp' species found within several ecoregions (Spalding et al., 2007) in the wider North-east Atlantic, ranging from the Mediterranean and Morocco, to the UK, polewards to Norway and the Faroes (Norton, 1977; Smale et al., 2013). Saccorhiza polyschides is thought to be expanding its leading range edge polewards and is predicted to proliferate with continued ocean warming (Assis et al., 2018), whereas population declines and range contractions at the warm trailing edge have been reported (Smale, 2020 and references therein). Anecdotal evidence suggests that S. polyschides populations have proliferated in recent decades in the south-west of the UK (Birchenough & Bremner, 2010; Smale et al., 2013), which is the focal region of this study.

Saccorhiza polyschides belongs to the order Tilopteridales but is generally considered 'kelp-like' as it serves a similar ecological role as a large brown macroalgal foundation species and canopy-former (Biskup et al., 2014; Teagle et al., 2017). Unlike most kelp species, which are multi-year perennials, S. polyschides is a pseudo-annual species as the macroscopic sporophyte persists for a maximum period of 12–18 months (Norton & Burrows, 1969). In general, sporophyte recruits appear in early spring and exhibit rapid growth rates through summer and autumn before the onset of senescence, although some individuals may recruit later, overwinter and persist into the following year (Norton & Burrows, 1969). As S. polyschides can rapidly colonize and expand into disturbed areas but is generally outcompeted by the slower-growing perennial kelp species (e.g. Laminaria spp.), it is considered an opportunistic pioneer species (Smale et al., 2013; Arnold et al., 2016). However, in the absence of Laminaria (due to high temperatures or physical disturbance, for example), S. polyschides can serve as the dominant species and form monospecific stands (Hawkins & Harkin, 1985).

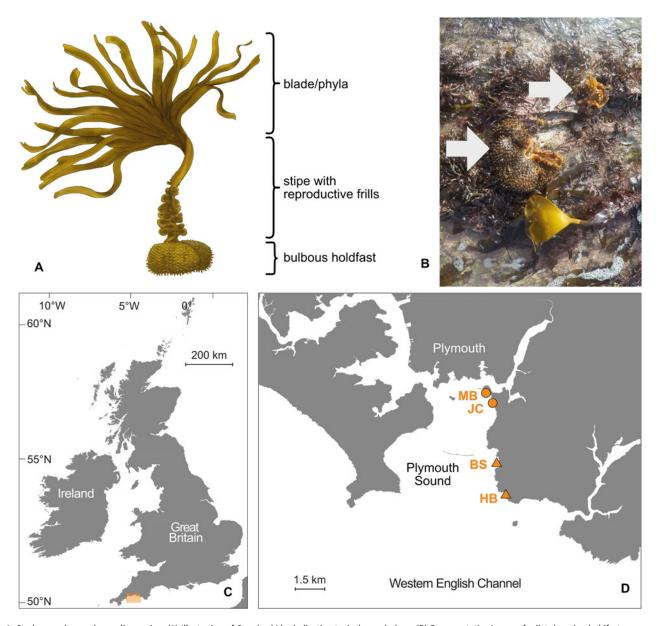


Fig. 1. Study organism and sampling region. (A) Illustration of *S. polyschides* indicating typical morphology. (B) Representative image of relict decaying holdfasts observed at the study sites (arrows; photographed in March 2020, Bovisand). (C) Map of the UK indicating study region (orange box) in south-west England. (D) Detailed map of Plymouth Sound showing location of sampling sites; moderately wave-exposed sites are marked with a circle (MB, Mount Batten; JC, Jennycliff) and fully wave-exposed sites are denoted with a triangle (BS, Bovisand; HB, Heybrook).

Like other kelp species, sporophytes of *S. polyschides* are comprised of the blade (i.e. lamina), stipe and holdfast (Figure 1A). Unlike typical Laminarian kelps, however, *S. polyschides* forms a distinctive hollow bulbous holdfast, which offers internal living space for fauna (Teagle *et al.*, 2017, see Norton & Burrows, 1969 for details of morphology and ecology, and McKenzie & Moore, 1981 for holdfast components). Even after the blade and majority of the stipe have senesced, remnant holdfasts may persist attached to the substratum for weeks or even months (Figure 1B), until eventual decay or dislodgement by wave action. However, the value of this microhabitat for sustaining local biodiversity, and general patterns of faunal colonization, are poorly resolved.

Despite anecdotal evidence that *S. polyschides* has proliferated in recent decades along southern coastlines of the UK, perhaps in response to increased disturbance to *Laminaria* canopies and higher sea temperatures offering favourable conditions (Birchenough & Bremner, 2010; Yesson *et al.*, 2015), very little is known about the structure of *S. polyschides* populations and

associated assemblages in the UK. To date, just two taxonomic studies have examined holdfast assemblages associated with S. polyschides populations in the UK, both of which were conducted more than 40 years ago (Norton, 1971; McKenzie & Moore, 1981). Moreover, these studies were conducted in the cooler, more northerly distribution range of S. polyschides (NW England and Scotland), and information on population structure and associated diversity is lacking in warmer, more southerly areas where it may be proliferating. It is clear, however, that like other large habitat-forming brown macroalgae, the population structure and morphology of S. polyschides is strongly mediated by environmental conditions. In addition to temperature and light, variability in exposure to wave action may influence S. polyschides populations (Norton, 1969; Burrows, 2012), as has been observed for other kelp species (Wernberg & Thomsen, 2005; Bekkby et al., 2014; Smale et al., 2016).

Here, we quantified the structure (density and biomass) of 'overwintering' sporophytes at four sites within Plymouth

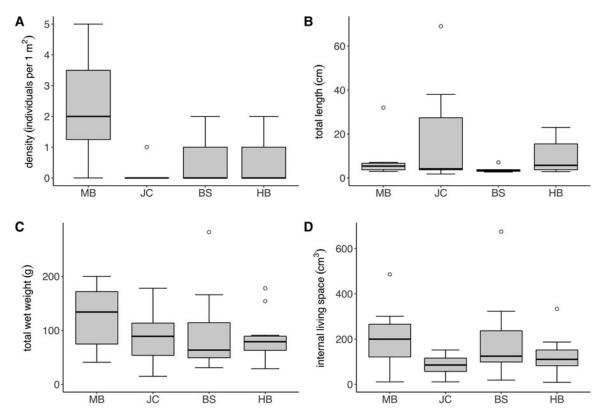


Fig. 2. Density and morphology of *S. polyschides* at the study sites; box and whisker plots indicate interquartile range (median, whiskers incl. outliers). (A) Density, (B) total length, (C) total weight and (D) holdfast internal living space of *S. polyschides* at the study sites (MB, JC, BS, HB) in Plymouth Sound (N = 10 per site).

Sound (south-west England, UK), examined their assemblages and report novel observations of faunal diversity supported by *S. polyschides*. Our a priori expectation was that population structure and sporophyte morphology, and consequently associated faunal assemblage structure, would vary between sites with differing levels of wave exposure.

Materials and methods

Samples were collected from the rocky shore on spring low tides in February 2020 at four sites within Plymouth Sound (50°N). The northern fringes of Plymouth Sound towards the city are partially sheltered from wave action through the natural harbour of the Sound and by the artificial breakwater, built in 1841 (Davies, 1998; Knights *et al.*, 2016), whereas the southern fringes are mostly exposed and open towards the western English Channel (Figure 1C, D). Four survey sites were chosen (from north to south: MB – Mount Batten; JC – Jennycliff; BS – Bovisand; HB – Heybrook; Figure 1D), two of which were moderately exposed (BS, HB). Sites were typical intertidal rocky shores deemed representative of the wider region and were without obvious local anthropogenic impacts.

The density of *S. polyschides* sporophytes was recorded within 10 haphazardly placed 1 m² survey quadrats at each site. Quadrat samples were stratified for stable rocky substrate (i.e. bedrock, large boulders) and placed at least 2 m apart from one another. Additionally, 10 sporophytes were randomly collected at each site. Each individual was carefully removed from the substratum and directly transferred in a moist cotton bag to prevent loss of mobile fauna, which was then sealed and transported to the laboratory for further analysis. Quadrat samples and sporophyte collections were conducted at a tidal height of +0.5–0.8 m (Chart datum). On return to the laboratory, measurements of length, fresh weight biomass and internal holdfast volume (i.e.

living space) were obtained for each sample. Internal living space was quantified by first measuring the volume, through water displacement, of the holdfast wrapped in cling film and then again with unwrapped fragments of holdfast, and calculating the difference between the two (see Teagle et al., 2018). All organisms associated with sporophyte samples (i.e. within holdfasts and on holdfast/stipe/blade) were carefully removed, sorted to coarse taxonomic groups and enumerated. For sessile colonial taxa (e.g. Porifera and Bryozoa) each cohesive unit of organisms was recorded as one individual. The total abundance of all fauna, abundance of taxonomic groups, richness and diversity (Shannon-Wiener index) of taxonomic groups were calculated for each sample. Due to time and logistical constraints it was not practicable to identity all fauna to a fine taxonomic resolution. However, to examine faunal diversity in more detail, one sample from Bovisand (BS) was analysed to a finer taxonomic level. For this sample, all fauna retained on a 500 µm sieve were preserved in 70% ethanol and later identified to the finest taxonomic resolution practicable, enumerated and weighed (tissue dried) for biomass. For associated vertebrates (i.e. fishes) any eggs present were counted and examined under a dissection microscope to estimate developmental stage.

Between-site and exposure variation in response variables was tested statistically with Kruskal–Wallis tests and subsequent posthoc analysis, conducted with R version 4.0.0 (R Core Team, 2020) and R Studio. Correlations between holdfast volume and faunal assemblage variables were tested with Spearman's rank correlation. Between-site and exposure variability in multivariate assemblage structure were examined with metric Multidimensional Scaling Ordination (mMDS), and tested statistically with one-way PERMANOVA. Where significant differences between sites were detected, SIMPER analysis was conducted to determine which phyla contributed most to the observed dissimilarity. Multivariate analyses were conducted with PRIMER version 7.0 with the PERMANOVA add-on (Anderson et al., 2008; Clarke et al., 2014).

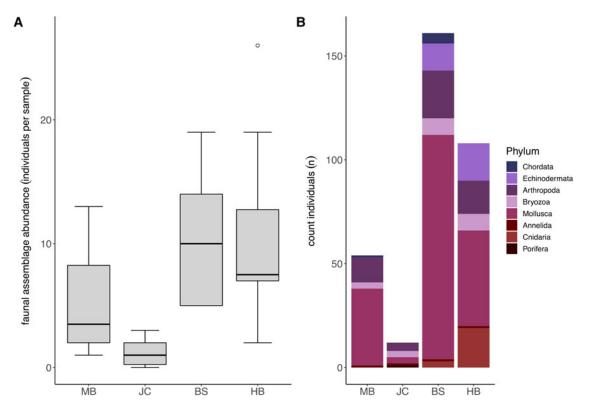


Fig. 3. Faunal assemblages associated with S. polyschides sporophytes at each study site. (A) Mean total faunal abundance per holdfast at each study site (note that plot excludes maximum outlier at BS with an abundance of 593). (B) Combined total abundance per site of each coarse taxonomic grouping.

Results

Density, biomass and morphology of S. polyschides

The density of *S. polyschides* sporophytes varied considerably both between and within sites (Figure 2A), with sample-level density ranging from 0-5 individuals per m². The density of sporophytes varied significantly between sites (Kruskal–Wallis test; P < 0.05), with densities at MB greater than those recorded at other sites. Sporophyte density did not differ significantly between moderately and fully wave-exposed sites (P > 0.05). Only 'old' sporophytes, presumably recruits from the previous year, were recorded, most of which were comprised only of a decaying holdfast. Total sporophyte length was also highly variable between and within sites (Figure 2B). For example, at JC individuals' length ranged from 1.8 to 69.0 cm, whereas mean values ranged across sites from 3.74 ± 1.25 cm at BS to 16.76 ± 22.9 cm at JC. Although total wet weight was less variable between sites (Figure 2C), mean values at MB were still twice that at BS, and individual sporophyte weight ranged from 15-282 g across the study. Finally, mean values for the volume of internal living space were more comparable across sites (Figure 2D), although individual sporophytes were highly variable, ranging from 19-675 cm³ at BS alone. No significant differences in sporophyte metrics between sites nor exposure were recorded.

Faunal assemblages

Fauna representing eight different taxonomic phyla were observed in association with *S. polyschides*. Faunal abundances varied markedly between samples, ranging from 0–593 individuals, and mean abundance values varied between sites, ranging from 1.2 ± 1.03 at JC to 68.6 ± 184.33 at BS (Figure 3A). Statistically, faunal abundance varied between sites (Kruskal–Wallis test; P < 0.05), with values at JC lower than abundances at BS and HB, and between wave exposure levels (P < 0.05). In terms of

contribution to total abundance, the phyla Arthropoda, Annelida, Mollusca and Bryozoa were present at all four sites. While Mollusca were consistently most abundant, Arthropoda were also relatively abundant at all sites, and Echinodermata and Cnidaria were common at BS and HB (Figure 3B).

Taxon richness and Shannon diversity was generally higher in fully wave-exposed sites (BS, HB) than the moderately exposed sites (MB, JC) (Kruskal–Wallis test; P < 0.05). Taxon richness values (Figure 4A) were significantly lower at JC in comparison with BS and HB, whilst Shannon diversity (Figure 4B) was lower at MB compared with both BS and HB, and lower at JC compared with HB (multi comparison analysis after significant Kruskal–Wallis test; P < 0.05).

We found positive correlations between holdfast volume and faunal abundance (Spearman's rank correlation: P = 0.029, $\rho = 0.34$), and between holdfast volume and taxon richness (P = 0.036, $\rho = 0.33$), respectively. In contrast, holdfast volume and Shannon diversity were not significantly correlated (P > 0.05).

Metric MDS showed that faunal assemblages (described at the phyla level) were highly variable both within and between sites (Figure 5). Even so, clear separation between most sites was evident. Results of a one-way PERMANOVA (4999 permutations, unrestricted) shows significant differences of phyla composition between sites (df = 3, F = 7.49, P < 0.05). Post-hoc pairwise tests showed that all sites differed from one another (P < 0.05; Table 1) with the exception of BS and HB (P > 0.05). SIMPER analysis determined that the Mollusca taxonomic grouping (30–44% contribution) was the main driver of dissimilarity in assemblage structure in all site comparisons (Table 1). The Mollusca grouping comprised primarily of Steromphala umbilicalis, although Patella pellucida and Nudibranchia were also common at some sites.

Most organisms were found within holdfasts, although some individuals (e.g. the molluscs *Steromphala umbilicalis* and *Patella pellucida*) were associated with the decaying stipe and

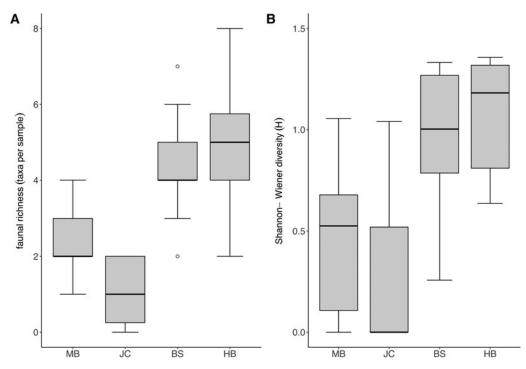


Fig. 4. Diversity of faunal assemblage associated with *S. polyschides* sporophytes at each study site. (A) Mean taxon richness (coarse taxonomic groups) per hold-fast at each study site (note that plot excludes maximum outlier at BS with a diversity of 27 taxa). (B) Mean Shannon-Wiener diversity (H) for each site, based on coarse taxonomic groupings.

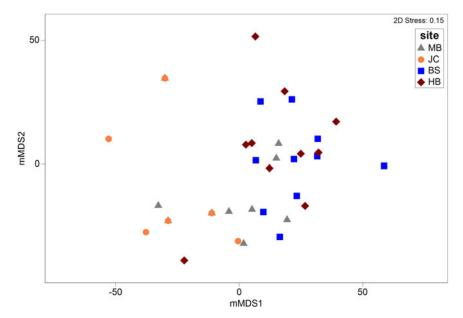


Fig. 5. Metric MDS plot depicting multivariate assemblages across sites. Ordination is based on a Bray–Curtis similarity matrix (with dummy variable = 1) generated from square root transformed abundance data at a coarse taxonomic level (i.e. phyla).

blade. Across the study, we found no evidence of strong or significant correlations between habitat volume (i.e. holdfast internal living space) and either faunal abundance or richness.

One sample from BS was analysed to a finer taxonomic resolution. Five fish species were recorded within the holdfast, namely one individual of the two-spotted clingfish *Diplecogaster bimaculata bimaculata* (Bonnaterre, 1788) and four individuals of the worm pipefish *Nerophis lumbriciformis* (Jenyns, 1835) (Figure 6A). The fishes were measured and weighed, and sexes were assigned for *N. lumbriciformis* (Table 2). Interestingly, two of the male pipe fishes had eggs attached to the abdominal breeding groove (exclusively paternal brood care in Syngnathidae; see Wheeler, 1969; Monteiro *et al.*, 2001), which showed different developmental stages of the 30 day brooding period (Figure 6B,

C). Based on a previous developmental study (Monteiro *et al.*, 2003) we estimated that eggs brooded by one male were 2.5–5 days post-fertilization (see Figure 6B with visible embryonic shield), and the other at least 12 days post-fertilization (\geq 12, but <20 days with clearly visible eyes of the fish larvae, see Figure 6C).

Besides the phylum Chordata (including the named fish species), species from five other phyla were recorded in the *S. polyschides* sample (Table 3), with the highest number of individuals belonging to the Amphipoda, followed by Polychaeta and the molluscan gastropod *Steromphala umbilicalis*. In terms of biomass, we recorded the greatest values for the crab *Cancer pagurus*, the gastropod *Steromphala umbilicalis* and the pipefish *Nerophis lumbriciformis*.

Table 1. Results of post-hoc pairwise tests to determine differences between sites and, where significant differences were found, results of SIMPER analysis to determine phyla contributing most to the observed differences between sites

	Pairwise test		SIMPER				
Groups (site 1, site 2)	Р	Phyla	Av. Abund. (site 1)	Av. Abund. (site 2)	Contr. (%)	Cum. (%)	
MB, JC	0.0126	Mollusca	1.50	0.24	40.51	40.51	
		Arthropoda	1.02	0.44	32.34	72.85	
MB, BS	0.001	Mollusca	1.50	3.00	38.18	38.18	
		Echinodermata	0.00	1.06	21.55	59.72	
JC, BS	0.0002	Mollusca	0.24	3.00	44.03	44.03	
		Echinodermata	0.00	1.06	18.03	62.06	
MB, HB	0.005	Mollusca	1.50	1.84	29.62	29.62	
		Cnidaria	0.00	1.01	19.42	49.03	
JC, HB	0.0002	Mollusca	0.24	1.84	29.95	29.95	
		Arthropoda	0.44	1.15	18.65	48.60	
BS, HB	0.271	N/A	-	-	-	-	
		N/A	-	-	-	-	

'Av. Abund.' is the average abundance of each phyla at each site in the comparison; 'Contr. (%)' is contribution of each phyla to the overall dissimilarity between sites; and 'Cum. (%)' is a running total percentage of the contribution to the observed dissimilarity (cumulative contribution). Significant P values in bold.



Fig. 6. Fishes found in one of the *S. polyschides* holdfasts collected at Bovisand (BS). (A) Fishes from left to right: one *Diplecogaster bimaculata bimaculata* (two-spotted clingfish), four *Nerophis lumbriciformis* (worm pipefish). (B) Abdominal groove of *N. lumbriciformis* male no. 1 with 52 eggs, 2.5–5 days after fertilization. (C) Abdominal groove of *N. lumbriciformis* male no. 2 with 29 eggs, 12–20 days after fertilization (estimated development stages of eggs according to Monteiro *et al.*, 2003).

Discussion

We observed considerable variability in the density, biomass and morphology of *S. polyschides* sporophytes between sites. Faunal abundance, taxon richness and Shannon diversity varied between moderately (JC, MB) and fully (BS, HB) wave-exposed sites, whereas sporophyte density, biomass and morphology did not differ between levels of wave exposure. In general, density, internal volume and biomass were greatest at MB, which is the least wave-exposed site and the site most influenced by the estuaries within Plymouth Sound. Given that *S. polyschides* is an opportunistic species and generally outcompeted by the longer-lived *Laminaria* species, competitive release at MB where *Laminaria* species are less abundant (authors pers. obs.) may partly explain this pattern. Interestingly, density and holdfast

internal volume were lowest at JC, but total length and (to a lesser extent) biomass were high, indicating that a number of senescing sporophytes retained a partial stipe in addition to the decaying holdfast. Greater wave exposure at BS and HB might induce faster senescence in comparison to the less wave-exposed sites (MB and JC), although timing of sporophyte recruitment may also be important. High levels of between-site variability in population density and morphology have been previously reported for many kelp species, being seemingly a common feature of macroalgal stands, and may be driven by a range of factors including differences in wave exposure, sedimentation rates, light availability, substratum characteristics and grazing pressure (Watanabe & Harrold, 1991; Pedersen *et al.*, 2012; Smale *et al.*, 2016; Traiger & Konar, 2018; Smale *et al.*, 2020).

O .	•	, ,			
Species		N. lumbriciformis	D. bimaculata bimaculata		
Specimen no.	#1	#2	#3	#4	#1
Sex	đ	ð	₽	φ	n.a.
Body length (cm)	12.2	13.5	9.9	14.5	3.9
Wet weight (g)	0.96	1.10	0.38	1.32	0.77
No. of eggs	52	29	-	-	-
Age/development stage of eggs (days)	2.5-5	12–20	-	-	-
Notes	-	Only half of the abdominal groove filled with eggs	-	-	-

Table 2. Biological information for fish sampled in one S. polyschides holdfast from Bovisand (BS)

Within-site variability in density and morphology (i.e. between quadrats and sporophyte samples) was also high. Previous larger-scale surveys in the UK have shown that *S. polyschides* generally exhibits a patchy distribution, inhabiting disturbed areas, semi-stable substratum or marginal habitats where *Laminaria* species are less abundant (Smale & Moore, 2017). Clearly, a better understanding of the distribution, population structure and ecological interactions relating to *S. polyschides* is needed to predict the effects of continued environmental change.

We recorded marked variability in faunal abundances and coarse-level assemblage diversity between sites, wave exposure and sporophyte samples. Pronounced small-scale spatial variability is a commonly observed pattern in coastal marine ecosystems (Fraschetti et al., 2005), and has been reported for kelp holdfast assemblages previously (Anderson et al., 2005; Teagle et al., 2018). Spatial variability may be underpinned by differences in the biogenic structures themselves (e.g. holdfast size and age), or differences in physical (e.g. reef topography, wave exposure, light) or biological (e.g. food supply, predation, dispersal) factors occurring over similar spatial scales. While the drivers of the spatial variability patterns observed here remain unknown, it is likely that the structure of the biogenic habitat itself is important, given that internal living space, total faunal abundance, and diversity were notably lower at JC compared with other sites. Overall, total faunal abundance and diversity (faunal taxon richness and Shannon-Wiener diversity) were markedly higher at the two more wave-exposed sites (BS, HB) compared with the more sheltered sites (MB, JC), which may in turn relate to differences in food supply, recruitment or sedimentation rates (Smale et al., 2011; Bustamante & Branch, 1996; Teagle et al., 2017), all of which could influence assemblage structure (Teagle et al., 2017, 2018).

We also recorded significant positive correlations between holdfast volume and faunal abundance and richness. Positive relationships between the habitat size offered by foundation species and associated faunal communities are commonplace and have been reported previously for several kelp species (Anderson et al., 2005; Tuya et al., 2011; Teagle et al., 2018). Intuitively, a larger holdfast offers more living space and may support a higher number of individuals and taxa, although larger holdfasts may become accessible to predators or more susceptible to wave action (Christie et al., 2003). It is unclear whether the larger holdfasts offered favourable refugia during winter storms and whether these relationships are consistent through time. Clearly, further work on the population structure of *S. polyschides* and its associated assemblages in south-west England is needed to determine patterns and drivers of spatiotemporal variability.

Remnant holdfasts of senescing *Saccorhiza polyschides* sporophytes provided valuable habitat for a high abundance and diversity of organisms, with >27 distinct taxa (belonging to eight

phyla) and up to ~600 individuals recorded within a single hold-fast. Perhaps most notably, we recorded five fish individuals within a single holdfast, including four individuals of the worm pipefish *Nerophis lumbriciformis*. Previous studies on *S. polyschides* have recorded common small fish species including Montagu's sea snail *Liparis montagui* (also recorded at JC) and the two-spotted clingfish *Diplecogaster bimaculata bimaculata* (also recorded at BS) within the 'bulb interior' of holdfasts (e.g. Ryland, 1969; Norton, 1971; McKenzie & Moore, 1981; Gordon, 1983). Yet, to our knowledge, species belonging to the Syngnathidae (family of fish including seahorses, sea dragons, pipefishes) have not previously been observed in association with *S. polyschides*, demonstrating a previously overlooked interaction.

The worm pipefish Nerophis lumbriciformis is often found in intertidal habitats fringing the North-east Atlantic Ocean, mostly amongst cobbles and stones or in association with macroalgae (Wheeler, 1969; Dawson, 1986; Monteiro et al., 2002a, 2002b). While N. lumbriciformis has been commonly observed in association with macroalgal stands (e.g. living in-between Ascophyllum nodosum fronds), it has not been previously found inside a macroalgal holdfast. It seems likely that N. lumbriciformis utilized the bulbous holdfast of S. polyschides as a microhabitat during periods of low tide (to reduce heat or desiccation stress) (Monteiro et al., 2002b), as foraging ground (Polte & Buschbaum, 2008), and/or as a shelter from heavy wave action during winter storms, although further temporal sampling is needed to determine the seasonality of this behaviour. Given that two of the male N. lumbriciformis were brooding, S. polyschides holdfasts may be important as temporary nursery microhabitats. In coastal waters of the British Isles, Wheeler (1969) observed the breeding season of N. lumbriciformis to extend from June until August (exceptionally May-September), although Monteiro et al. (2001) later proposed a more general reproductive window (during periods of water temperatures between 13–16°C) as breeding seasons vary between regions and populations. However, we observed males carrying fertilized eggs in February, when local sea temperatures are typically <10°C (Smyth et al., 2010; Pessarrodona et al., 2018), which constitutes an anomalous observation that warrants further work.

In previous studies on typical Laminarian kelp species, observations of fishes and large decapods inhabiting holdfasts are very rare (McKenzie & Moore, 1981; Teagle *et al.*, 2018). In contrast, both this study and previous research show that large mobile fauna commonly inhabit the bulbous hollow holdfast structure offered by *S. polyschides* sporophytes (Norton, 1971; McKenzie & Moore, 1981). It is still unknown whether these holdfasts are used as a temporary refugia or permanent microhabitats, although due to the pseudo-perennial lifecycle of *S. polyschides* (Norton & Burrows, 1969), temporary refugia is more likely. Our study was

Table 3. The abundance (count) and biomass (wet weight) of fauna recorded in association with a single holdfast sampled at Bovisand (BS)

, ,			O		
Study	Present study Plymouth Sound (50°N) February 2020 (N = 1)		Norton (1971)	McKenzie & Moore (1981) Keppel Pier, Isle of Cumbrae (56°N) January/February1981 (N = 19)	
Sampling location, time			Port Erin, Isle of Man (54°N) February 1964/1965 (N = 50)		
Scale	Count(no.)	Wet weight (g)	Presence/Absence (P/-)	Presence/Absence (P/-)	
Chordata					
Diplecogaster bimaculata bimaculata	1	0.766	-	-	
Nerophis lumbriciformis	4	3.754	-	-	
Echinodermata			-		
Asterina gibbosa	1	0.47	-	-	
Ophiuridae	2	0.004	Р	Р	
Arthropoda					
Ammothella longipes	1	0.001	-	-	
Amphipoda	292	0.385	-	-	
Cancer pagurus	1	9.841	-	Р	
Chironomidae (larvae)	1	0.001	-	-	
Janiridae	2	0.003	-	-	
Lekanesphaera rugicauda	3	0.001	-	-	
Mysidae	4	0.001	-	-	
Ostracoda	1	0.001	-	-	
Pilumnus hirtellus	5	0.377	-	-	
Pisidia longicornis	1	0.531	Р	Р	
Porcellana platycheles	2	0.009	-	-	
Tanystylum conirostre	1	0.001	-	-	
Bryozoa					
Bryozoa	1	n.a.	Р	Р	
Mollusca					
Cadlina laevis	1	0.001	-	-	
Hydrobiidae	20	0.031	-	-	
Mytilus edulis	2	0.02	-	-	
Onchidella celtica	1	0.007	-	-	
Rissoa parva	7	0.029	-	-	
Skeneopsis planorbis	1	0.001	-	-	
Steromphala umbilicalis	30	9.361	Р	-	
Tricolia pullus	7	0.03	-	-	
Annelida					
Oligochaeta	10	0.001	-	-	
Polychaeta	196	0.69	Р	Р	

The taxa recorded here are compared with those listed in previous studies by Norton (1971) and McKenzie & Moore (1981), in terms of presence/absence.

conducted during an unusually stormy winter season, with named storms 'Ciara' and 'Dennis' occurring around the sampling dates. Both storm events were characterized by high amounts of rainfall, and above-average wind speeds and wave heights (Kendon, 2020a, 2020b; Parry et al., 2020; Galvin, 2021). Maximum hourly wind gust speeds of 250 kn for 'Ciara' and 200 kn for 'Dennis' were recorded at MB (Galvin, 2021), representing the most sheltered site in this study. It is feasible, therefore, that large mobile fauna utilized the microhabitat provided by *S. polyschides* hold-fasts as temporary shelter.

Further detailed studies are necessary to understand the effects of seasonal changes on *S. polyschides* population structure, its associated faunal community, and the variability between sites with differing levels of wave exposure.

In summary, the unique biogenic structure provided by *S. polyschides* supports abundant faunal assemblages, even during periods of senescence when the majority of the sporophyte has decayed and only remnant holdfasts remain. As a habitat former, *S. polyschides* may function differently to other 'true' kelp species, as the bulbous hollow holdfast offers greater internal living space

for utilization by large mobile fauna, such as the *N. lumbriciformis* individuals reported here. However, in contrast to Laminarian kelps which may persist for >10 years and therefore offer long-lived stable habitat (Smale *et al.*, 2016; Teagle & Smale, 2018) *S. polyschides* is short-lived and offers temporary refuge, which may be particularly important during periods of intense wave action. Given that *S. polyschides* is thought to be proliferating in the cooler northern parts of its range (Birchenough & Bremner, 2010; Yesson *et al.*, 2015), a better understanding of its role in habitat provision and local biodiversity maintenance is needed to predict the wider impacts of environmental change.

Acknowledgements. Both authors thank members of the BEECH group for their support and Jack Sewell for taxonomic assistance and seaweed drawing.

Financial support. NS was supported by the Natural Environmental Research Council (NERC grant number NE/SO07210/1) as part of the INSPIRE DTP. DS was funded by a UKRI Future Leader Fellowship (MR/S032827/1).

References

- Anderson MJ, Diebel CE, Blom WM and Landers TJ (2005) Consistency and variation in kelp holdfast assemblages: spatial patterns of biodiversity for the major phyla at different taxonomic resolutions. *Journal of Experimental Marine Biology and Ecology* 320, 35–56.
- Anderson MJ, Gorley RN and Clarke KR (2008) Permanova + for Primer: Guide to Software and Statistical Methods. Plymouth: PRIMER-E.
- Arnold M, Teagle H, Brown MP and Smale DA (2016) The structure of biogenic habitat and epibiotic assemblages associated with the global invasive kelp *Undaria pinnatifida* in comparison to native macroalgae. *Biological Invasions* 18, 661–676.
- Assis J, Araújo MB and Serrão EA (2018) Projected climate changes threaten ancient refugia of kelp forests in the North Atlantic. Global Change Biology 24, e55-e66
- Bekkby T, Rinde E, Gundersen H, Norderhaug KM, Gitmark JK and Christie H (2014) Length, strength and water flow: relative importance of wave and current exposure on morphology in kelp *Laminaria hyperborea*. *Marine Ecology Progress Series* **506**, 61–70.
- Birchenough S and Bremner J (2010) Shallow and shelf subtidal habitats and ecology. MCCIP Annual Report Card 2010–11. MCCIP Science Review: Marine Climate Change Impacts Partnership.
- Biskup S, Bertocci I, Arenas F and Tuya F (2014) Functional responses of juvenile kelps, *Laminaria ochroleuca* and *Saccorhiza polyschides*, to increasing temperatures. *Aquatic Botany* 113, 117–122.
- Burrows MT (2012) Influences of wave fetch, tidal flow and ocean colour on subtidal rocky communities. Marine Ecology Progress Series 445, 193–207.
- Bustamante RH and Branch GM (1996) The dependence of intertidal consumers on kelp-derived organic matter on the west coast of South Africa. *Journal of Experimental Marine Biology and Ecology* 196, 1–28.
- Christie H, Jørgensen NM, Norderhaug KM and Waage-Nielsen E (2003)
 Species distribution and habitat exploitation of fauna associated with kelp (Laminaria hyperborea) along the Norwegian Coast. Journal of the Marine Biological Association of the United Kingdom 83, 687–699.
- Clarke KR, Gorley RN, Somerfield PJ and Warwick RM (2014) Change in Marine Communities: An Approach to Statistical Analysis and Interpretation. Plymouth: PRIMER-E.
- Davies J (1998) Western channel (Durlston Head of Cape Cornwall, including the Isle Of Scilly) (MNCR sector 8). In Hiscock K (ed.), Marine Nature Conservation Review. Benthic Marine Ecosystems of Great Britain and the North-East Atlantic. Peterborough: Joint Nature Conservation Committee, pp. 219–253.
- Dawson CE (1986) Syngnathidae. In Whitehead PJP, Bauchot ML, Hureau JC, Nielsen J and Tortonese E (eds), Fishes of the North-Eastern Atlantic and the Mediterranean. Paris: UNESCO, Vol. 2, pp. 628–639.
- Fraschetti S, Terlizzi A and Benedetti-Cecchi L (2005) Patterns of distribution of marine assemblages from rocky shores: evidence of relevant scales of variation. *Marine Ecology Progress Series* 296, 13–29.
- Galvin J (2021) The storms of February 2020 in the channel islands and south west England. Weather 99.
- Gordon JCD (1983) Some notes on small kelp forest fish collected from Saccorhiza polyschides bulbs on the Isle of Cumbrae, Scotland. Ophelia 22, 173–183.

- Hawkins SJ and Harkin E (1985) Preliminary canopy removal experiments in algal dominated communities low on the shore and in the shallow subtidal on the isle of Man. *Botanica Marina* 28, 223.
- Hurd CL, Harrison PJ, Bischof K and Lobban CS (2014) Seaweed Ecology and Physiology. Cambridge: Cambridge University Press.
- Kendon M (2020a) Storm Ciara [Online]. Available at https://www.metoffice.gov.uk/binaries/content/assets/metofficegovuk/pdf/weather/learn-about/uk-past-events/interesting/2020/2020_02_storm_ciara.pdf (Accessed 21 April 2020).
- Kendon M (2020b) Storm Dennis [Online]. Available at https://www.metoffice. gov.uk/binaries/content/assets/metofficegovuk/pdf/weather/learn-about/uk-past-events/interesting/2020/2020_03_storm_dennis.pdf (Accessed 21 April 2020).
- Knights AM, Firth LB, Thompson RC, Yunnie ALE, Hiscock K and Hawkins SJ (2016) Plymouth – a world harbour through the ages. Regional Studies in Marine Science 8, 297–307.
- McKenzie JD and Moore PG (1981) The microdistribution of animals associated with the bulbous holdfasts of *Saccorhiza polyschides* (Phaeophyta). *Ophelia* **20**, 201–213.
- Monteiro N, Almada VC, Santos AM and Vieira MN (2001) The breeding ecology of the pipefish *Nerophis lumbriciformis* and its relation to latitude and water temperature. *Journal of the Marine Biological Association of the United Kingdom* 81, 1031–1033.
- Monteiro N, Da Natividade Vieira M and Almada VC (2002a) The courtship behaviour of the pipefish *Nerophis lumbriciformis*: reflections of an adaptation to intertidal life. *Acta ethologica* 4, 109–111.
- Monteiro N, Vieira M and Almada V (2002b) Activity rhythms and cyclical changes of microhabitat preferences in the intertidal pipefish *Nerophis lumbriciformis* (Pisces: Syngnathidae). *Acta ethologica* 5, 39–43.
- Monteiro NM, Almada VC and Vieira MN (2003) Early life history of the pipefish Nerophis lumbriciformis (Pisces: Syngnathidae). Journal of the Marine Biological Association of the United Kingdom 83, 1179–1182.
- Norton TA (1969) Growth form and environment in Saccorhiza polyschides. Journal of the Marine Biological Association of the United Kingdom 49, 1025–1045.
- Norton TA (1971) An ecological study of the fauna inhabiting the sublittoral marine alga Saccorhiza polyschides (Lightf.) Batt. Hydrobiologia 37, 215–231.
- Norton TA (1977) Experiments on the factors influencing the geographical distribution of Saccorhiza polyschides and Saccorhiza dermatodea. New Phytologist 78, 625–635.
- Norton TA and Burrows EM (1969) Studies on marine algae of the British Isles. 7. Saccorhiza polyschides (Lightf.) Batt. British Phycological Journal 4, 19–53.
- Parry S, Barker L, Sefton C, Hannaford J, Turner S, Muchan K, Matthews B and Pennington C (2020) Briefing Note. Severity of the February 2020 Floods

 Preliminary Analysis. Wallingford: UK Centre for Ecology, Hydrology.
- Pedersen MF, Nejrup LB, Fredriksen S, Christie H and Norderhaug KM (2012) Effects of wave exposure on population structure, demography, biomass and productivity of the kelp *Laminaria hyperborea*. *Marine Ecology Progress Series* **451**, 45–60.
- Pessarrodona A, Moore PJ, Sayer MDJ and Smale DA (2018) Carbon assimilation and transfer through kelp forests in the NE Atlantic is diminished under a warmer ocean climate. *Global Change Biology* **24**, 4386–4398.
- **Polte P and Buschbaum C** (2008) Native pipefish *Entelurus aequoreus* are promoted by the introduced seaweed *Sargassum muticum* in the northern Wadden Sea, North Sea. *Aquatic Biology* **3**, 11–18.
- R Core Team (2020) R: A Language and Environment for Statistical Computing. Vienna: R Foundation for Statistical Computing.
- Ryland JS (1969) Some shore fishes from Galway Bay. The Irish Naturalists' Journal 16, 127–131.
- Smale DA (2020) Impacts of ocean warming on kelp forest ecosystems. New Phytologist 225, 1447–1454.
- Smale DA and Moore PJ (2017) Variability in kelp forest structure along a latitudinal gradient in ocean temperature. *Journal of Experimental Marine Biology and Ecology* 486, 255–264.
- Smale DA, Wernberg T and Vance T (2011) Community development on subtidal temperate reefs: the influences of wave energy and the stochastic recruitment of a dominant kelp. *Marine Biology* **158**, 1757–1766.
- Smale DA, Burrows MT, Moore P, O'Connor N and Hawkins SJ (2013)
 Threats and knowledge gaps for ecosystem services provided by kelp forests:
 a Northeast Atlantic perspective. Ecology and Evolution 3, 4016–4038.
- Smale DA, Burrows MT, Evans AJ, King N, Sayer MDJ, Yunnie ALE and Moore PJ (2016) Linking environmental variables with regional-scale

variability in ecological structure and standing stock of carbon within UK kelp forests. *Marine Ecology Progress Series* **542**, 79–95.

- Smale DA, Pessarrodona A, King N, Burrows MT, Yunnie A, Vance T and Moore P (2020) Environmental factors influencing primary productivity of the forest-forming kelp *Laminaria hyperborea* in the Northeast Atlantic. Scientific Reports 10, 12161.
- Smyth TJ, Fishwick JR, Al-Moosawi L, Cummings DG, Harris C, Kitidis V, Rees A, Martinez-Vicente V and Woodward EMS (2010) A broad spatiotemporal view of the Western English Channel observatory. *Journal of Plankton Research* 32, 585–601.
- Spalding MD, Fox HE, Allen GR, Davidson N, Ferdaña ZA, Finlayson M, Halpern BS, Jorge MA, Lombana A, Lourie SA, Martin KD, Mcmanus E, Molnar J, Recchia CA and Robertson J (2007) Marine ecoregions of the world: a bioregionalization of coastal and shelf areas. *BioScience* 57, 573–583.
- Steneck RS, Graham MH, Bourque BJ, Corbett D, Erlandson JM, Estes JA and Tegner MJ (2002) Kelp forest ecosystems: biodiversity, stability, resilience and future. *Environmental Conservation* 29, 436–459.
- **Teagle H and Smale DA** (2018) Climate-driven substitution of habitatforming species leads to reduced biodiversity within a temperate marine community. *Diversity and Distributions* **24**, 1367–1380.

- Teagle H, Hawkins SJ, Moore PJ and Smale DA (2017) The role of kelp species as biogenic habitat formers in coastal marine ecosystems. *Journal of Experimental Marine Biology and Ecology* **492**, 81–98.
- Teagle H, Moore PJ, Jenkins H and Smale DA (2018) Spatial variability in the diversity and structure of faunal assemblages associated with kelp holdfasts (*Laminaria hyperborea*) in the Northeast Atlantic. *PLoS ONE* 13, e0200411.
- **Traiger SB and Konar B** (2018) Mature and developing kelp bed community composition in a glacial estuary. *Journal of Experimental Marine Biology and Ecology* **501**, 26–35.
- Tuya F, Larsen K and Platt V (2011) Patterns of abundance and assemblage structure of epifauna inhabiting two morphologically different kelp holdfasts. *Hydrobiologia* 658, 373–382.
- Watanabe JM and Harrold C (1991) Destructive grazing by sea urchins Strongylocentrotus spp. in a central California kelp forest: potential roles of recruitment, depth, and predation. Marine Ecology Progress Series 71, 125–141.
- Wernberg T and Thomsen MS (2005) The effect of wave exposure on the morphology of *Ecklonia radiata*. Aquatic Botany 83, 61–70.
- Wheeler A (1969) Solenichthyes. In *The Fishes of the British Isles and North-West Europe*. London: Macmillan, pp. 239–253.
- Yesson C, Bush LE, Davies AJ, Maggs CA and Brodie J (2015) Large brown seaweeds of the British Isles: evidence of changes in abundance over four decades. *Estuarine, Coastal and Shelf Science* 155, 167–175.