# ULTRAVIOLET SPECTROSCOPY OF COMETARY COMAE

PAUL D. FELDMAN Center for Astrophysical Sciences Department of Physics and Astronomy The Johns Hopkins University Baltimore, Maryland 21218, USA

ABSTRACT. During the past decade, vacuum ultraviolet spectra of over 30 comets have been obtained with the International Ultraviolet Explorer (IUE) satellite observatory. With few exceptions, the spectra of these comets appear to be similar, with OH and H produced by the photodissociation of water being the dominant species and emissions of C, O, S, CS and  $CO_2^+$  usually present. Although signs of variability of many kinds in comet spectra appear, the evidence from the ultraviolet observations suggests that all comets have the same basic chemical composition and that observed differences are due to evolution and ageing processes. The principal exception is  $S_2$ , which was detected by *IUE* in comet IRAS-Araki-Alcock (1983 VII), but not in any other comet to date. During the 1985-86 apparition of comet Halley, ultraviolet spectra were also obtained by other spacecraft and by sounding rocket instruments, including a long-slit imaging spectrograph. Further advances await future ultraviolet observations of comets by the *Hubble Space Telescope* and other planned ultraviolet astronomy missions.

# 1. Introduction

Ultraviolet spectroscopy in the spectral region inaccessible to ground-based observers has proven over the past decade to be a valuable technique in the determination of the abundances of the major gaseous constituents of the cometary coma (Feldman 1982). The International Ultraviolet Explorer (IUE) satellite observatory has observed over 30 comets since October 1978 and a review of the principal results through 1986 has been given by Festou and Feldman (1987). In addition to those observations made by the IUE, ultraviolet spectra of comet Halley (1986 III) were obtained by two different U.S. sounding rocket experiments (Woods et al. 1986, McCoy et al. 1986) and by the Soviet Union's ASTRON satellite (Boyarchuk et al. 1987). Two other spacecraft intended for other objectives were also able to obtain large-scale HI Lyman- $\alpha$  images of comet Halley, the Pioneer Venus Orbiter (PVO), in orbit around Venus since 1978 (Stewart 1987), and the Dynamics Explorer-1 (DE-1) satellite, launched in 1981 (Craven and Frank 1987). The ultraviolet spectrometer on PVO also measured the coma emissions of atomic oxygen and carbon. The results from all of these observations have been discussed in detail by Feldman (1989) and will only be summarized briefly below.

The main thrust of this paper is to examine, with the hindsight of three years and a wealth of other data from both *in situ* measurements and remote observations, those

139

R. L. Newburn, Jr. et al. (eds.), Comets in the Post-Halley Era, Vol. 1, 139-148.

© 1991 Kluwer Academic Publishers. Printed in the Netherlands.

observations that either were not made because of insufficient instrumental capability or that appear to be of dubious value. The aim here is to identify the outstanding questions that are likely to be addressed by the next generation of space observatories.

# 2. Water Production Rates of Comet Halley

All of the ultraviolet observations cited above have in common the measurement of one or more of the dissociation products of water, a molecule which itself does not fluoresce in the ultraviolet or visible. From these measurements, together with a relatively straightforward model of radial outflow of H<sub>2</sub>O molecules directly sublimated from the cometary nucleus, it is possible to infer the rate at which this sublimation occurs. The details of converting the observed surface brightness or flux into column abundances has been described in detail (Feldman 1982) and will not be given here. However, we do note the importance of using the proper heliocentric velocity dependent fluorescence efficiencies (Schleicher and A'Hearn 1988). The total water production rate,  $Q_{H_{a}O}$ , derived from observations of OH (IUE and ASTRON), HI Lyman- $\alpha$  (DE-1, PVO and NRL rocket), and OI  $\lambda$ 1304 (JHU rocket), is shown separately for pre-perihelion and post-perihelion in Figures 1 and 2, respectively. There is clearly good general agreement between the different data sets despite a large scatter, particularly in March and April 1986, due to the intrinsic variability, with an apparent 7.4-day period, of the comet's activity. A detailed example of the effects of this variability on the coma emissions has been presented by McFadden et al. (1987).

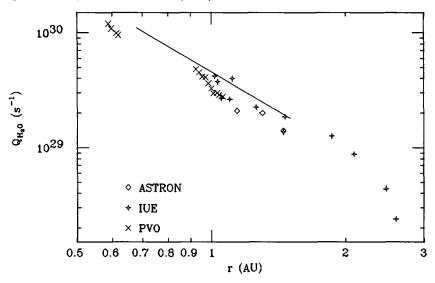


Figure 1. Pre-perihelion water production rate of comet Halley as a function of heliocentric distance from various ultraviolet observations: OH data from *IUE* (Feldman *et al.* 1987) and *ASTRON* (Boyarchuk *et al.* 1987); HI Lyman- $\alpha$  data from *PVO* (Stewart 1987) and *DE-1* [solid line] (Craven and Frank 1987).

#### ULTRAVIOLET SPECTROSCOPY OF COMETARY COMAE

There is also good agreement of the data obtained close to the time of the Giotto encounter with the water production rate derived from in situ neutral mass spectrometer data (Krankowsky et al. 1986), which additionally provided confirmation of some of the basic parameters of the radial outflow model used in interpreting the remote observations. Figures 1 and 2 also show good agreement with other indirect measurements of Q<sub>H<sub>o</sub>O</sub> such as the OI (<sup>1</sup>D) emission at 6300 and 6364 Å (Spinrad et al. 1986), and give an asymmetric variation of  $Q_{H_2O}$  about perihelion similar to that seen in the visual light curve. The largest discrepancy reported to date is between the values of Q<sub>HeO</sub> derived from the direct infrared observations of H<sub>2</sub>O made from the Kuiper Airborne Observatory (KAO) by Weaver et al. (1987) and the nearly simultaneous ultraviolet data from IUE. However, observations of comet Wilson (1987 VII), a "new" comet that exhibited no appreciable short-term variability, by both IUE and KAO gave consistent values of  $Q_{H_{eO}}$ (Larson et al. 1988, Roettger et al. 1989). A possible resolution to the long-standing discrepancy between water production rates derived from ultraviolet and radio OH observations (Schloerb et al. 1987, Gérard et al. 1987) has recently been proposed by Schloerb (1988). The radio OH measurements are discussed elsewhere in this volume.

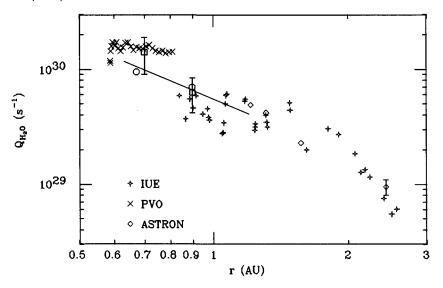


Figure 2. Post-perihelion water production rate of comet Halley. The data are from the same sources as for Figure 1, with the addition of rocket observations of HI Lyman- $\alpha$  [O] (McCoy *et al.* 1986) and OI  $\lambda$ 1304 [D] (Dymond *et al.* 1989).

In retrospect, both the *in situ* and infrared measurements of water in the coma of comet Halley have confirmed the basic picture of a predominantly water ice nucleus first advanced by Whipple (1950) and subsequently accepted on the basis of the indirect evidence of the dissociation products observed in the ultraviolet (Feldman 1983). Moreover, the body of *IUE* data suggests that, in fact, there have been no recent apparitions of any comet that was not primarily water ice. The only other fairly abundant parent molecule to be detected in comet Halley was CO (at about 10% that of  $H_2O$ ), and it had been

observed in comparable abundance only once before, in comet West (1976 VI) (Feldman and Brune 1976). However, the question of the abundance of CO is complicated by the *Giotto* mass spectrometer discovery of an extended ( $\sim 10,000$  km) source of CO in comet Halley (Eberhardt *et al.* 1987a) and will not be pursued further here.

# 3. Hydrogen Lyman- $\alpha$ Emission

We noted above that a number of determinations of  $Q_{H_2O}$  were based upon observations of HI Lyman- $\alpha$  emission. These were made with instruments with fields-of-view of the order of degrees or larger (Craven and Frank 1987, Stewart 1987, McCoy *et al.* 1986), which were capable of observing most of extended ( $10^6 - 10^7$  km) hydrogen envelope that results from the large excess velocities of dissociation of H<sub>2</sub>O and of OH. Lyman- $\alpha$  was also observed by *IUE*, albeit with a much smaller field-of-view,  $10" \times 20"$ . The *IUE* data, with the geocoronal contribution subtracted, are shown for comet Halley in Figure 3. It is immediately apparent that the column of atomic hydrogen along the line-of-sight (at a geocentric distance of 1 AU, the mean width of this column is ~  $10^4$  km) is optically thick, as the Lyman- $\alpha$  surface brightness seems to vary only as the solar Lyman- $\alpha$  flux at the comet (i.e., proportional to  $r^{-2}$ ) and not with variations in  $Q_{H_2O}$ , the latter being deduced from the nearly simultaneous OH data from *IUE* (Figures 1 and 2). The deviation of the Lyman- $\alpha$  brightness from  $r^{-2}$  for r > 1.5 AU is greater pre-perihelion than post-perihelion, reflecting the lower level of  $Q_{H_2O}$  inbound and a consequent less optically thick column.

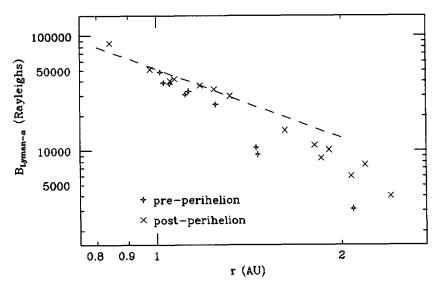


Figure 3. *IUE* observations of the brightness of HI Lyman- $\alpha$  emission from comet Halley as a function of heliocentric distance. The effective aperture was 10" × 15". The dashed line shows an r<sup>-2</sup> variation.

### ULTRAVIOLET SPECTROSCOPY OF COMETARY COMAE

Thus, the *IUE* Lyman- $\alpha$  data provide almost no information, other than a necessary lower limit to  $Q_{H_2O}$ , and for this reason the number of data points taken is less than for OH. Nevertheless, there are sufficient data to demonstrate that the same result is obtained for comet Halley for every observation near 1 AU, showing no indication of any "breathing" or rapid time variability as claimed by Kaneda *et al.* (1986) on the basis of data from an imaging instrument on *Suisei*. Even though the hydrogen column density varies in response to the changes in  $Q_{H_2O}$ , it remains sufficiently optically thick so that the amount of scattered solar Lyman- $\alpha$  radiation remains nearly constant. The failure of the *Suisei* imager to obtain anything comparable to the Lyman- $\alpha$  images of McCoy *et al.* (1986) suggest an instrumental problem in the former.

The optically thick atomic hydrogen column in Lyman- $\alpha$  also presents a problem for proposed Hubble Space Telescope (HST) measurements of the D/H ratio by means of simultaneous observations of DI and HI Lyman- $\alpha$  in a gassy comet. On the one hand, the problem of instrumental scattering (the lines are separated by  $\Delta\lambda \sim 0.3$  Å) is reduced as the line intensity ratio (D/H) is enhanced due to the saturation of the hydrogen line. However, the atomic hydrogen abundance along the line-of-sight cannot be determined directly but needs to be inferred from measurements at large cometocentric distances together with modelling of the inner coma. The problem can be circumvented by measurements of higher members of the HI Lyman series, Lyman- $\beta$  at 1027 Å, Lyman- $\gamma$  at 973 A or possibly higher, but these lie outside the capability of HST. An alternate approach using HST that is relatively free of optical depth effects is to measure the OD/OH ratio in the vicinity of the strong OH(0,0) band near 3090 Å. A'Hearn et al. (1985) have shown that at certain heliocentric velocities the OH and OD fluorescence efficiencies give a maximum OD/OH line ratio, but to date available IUE data on comet Halley allow only for an upper limit of  $4 \times 10^{-4}$  to this ratio (Schleicher *et al.* 1986), which is consistent with the range of values given by Eberhardt et al. (1987b) based on data from the neutral mass spectrometer experiment on Giotto. As OH (and OD) comes from the same parent molecules as does H (and D), the OD/OH abundance determination should give the same value as a direct measurement of D/H, independent of any chemical modelling.

## 4. Prompt OH Emission

Bertaux (1986) has pointed out another source of information regarding the remote determination of  $Q_{H_2O}$ . A small fraction of the photodissociations of water, primarily those induced by solar Lyman- $\alpha$  radiation, produces OH radicals in the excited A  $^{2}\Sigma$  state, and these promptly decay to the ground X  $^{2}\Pi$  state with the emission of an ultraviolet photon. Unlike the fluorescent OH photons (Schleicher and A'Hearn 1988), the "prompt" emission is characterized by a much higher rotational temperature distribution, and so can be distinguished from the fluorescence process. The advantage of the "prompt" emission is that it can be used to detect very short-term variations in H<sub>2</sub>O production as well as spatial variation in the vicinity of the nucleus. The drawback, as Bertaux pointed out, is that this emission is significant relative to the total OH emission only at distances within ~ 100 km of the nucleus (independent of  $Q_{H_2O}$ ) and is likely to be attenuated in comets with very high water production due to the absorption of solar

Lyman- $\alpha$  radiation by H<sub>2</sub>O near the nucleus. The latter probably accounts for the lack of detection of "prompt" OH emission by the *TKS* experiment on *Vega-2* (Moreels *et al.* 1987).

Bertaux also suggested that "prompt" OH should be detectable in *IUE* spectra of comet IRAS-Araki-Alcock (1983 VII) taken during the close approach of this comet to Earth in 1983 ( $\Delta$  varied from 0.032 to 0.048 AU). In order to avoid uncertainties due to instrument calibration and grating scattering, the approach that we have taken is to compare the spectrum of comet IRAS-Araki-Alcock with that of another comet observed with the same *IUE* spectrograph (LWR) at similar heliocentric distance and velocity and  $Q_{H_2O}$ , but at a significantly larger geocentric distance  $\Delta$ . Fortunately, such data exist for comet Tuttle (1980 XIII) which was observed by *IUE* in December 1980. The data for comet IRAS-Araki-Alcock, which must be corrected for dust-scattered solar radiation and residual S<sub>2</sub> emission, nevertheless show a positive indication of "prompt" emission consistent with the model prediction. These results will be presented elsewhere. The use of the OH "prompt" emission as an indicator of water production rates in comets should be enhanced with the high spatial resolution to be provided by the *Hubble Space Telescope*.

### 5. Sulfur-containing Molecules

The presence of sulfur as a common constituent in comets has been established by the detection of carbon monosulfide (CS) in nearly all of the comets observed by the *IUE* with a production rate  $\sim 10^{-3}$  that of water. Atomic sulfur is also detected in many, but is a weaker emission and is seen only in the brighter comets. However, with one exception, no other sulfur-containing molecule has been detected in the cometary coma. The most probable of these, SH and SO, have their principal electronic transitions in the region of the long wavelength *IUE* spectrograph, but the SH bands are masked by the much stronger OH bands at similar wavelengths, and a significant upper limit for SO has been obtained only for one comet, IRAS-Araki-Alcock (1983 VII) (Kim and A'Hearn, 1989).

The exception mentioned above is  $S_2$ , which was discovered serendipitously in comet IRAS-Araki-Alcock by A'Hearn *et al.* (1983) on 11 May 1983, when the comet was at its closest approach to Earth, 0.032 AU. The deduced abundance of  $S_2$ , relative to  $H_2O$ , was  $\sim 1 \times 10^{-3}$ , comparable to the CS abundance, shortly after an outburst on 11 May, but had all but disappeared 28 hours later, despite the initial report by Feldman *et al.* (1984) that the  $S_2$  flux had decreased by only a factor of 10. This is the only unambiguous reported detection of  $S_2$  in any comet, or in any celestial object, and its discovery at the time prompted speculation that  $S_2$  may serve as a unique indicator of the physical and chemical conditions at the site of comet formation in the primordial solar nebula. Thus, although the conditions for observing  $S_2$  were unique to comet IRAS-Araki-Alcock (i.e., very small  $\Delta$ ), it is surprising that no trace of it has appeared in any *IUE* spectrum of comets at moderately small  $\Delta$  (~ 0.2 to 0.5 AU). The claim by Wallis and Krishna Swamy (1987) of the presence of  $S_2$  in several *IUE* spectra of Halley must be discounted as their analysis is highly superficial and, moreover, includes a spectrum (LWP 7766, 9 March 1986) in which a large number of pixels in the spectral range from 2850 Å to 3050 Å are saturated. The difficulty in using these data is that a reddened solar spectrum, due to scattering of sunlight by the cometary grains in the field-of-view, must be subtracted from the observed spectrum, and the non-statistical nature of the *IUE* camera noise leads to artifacts that resemble spectral features. We have begun a systematic determination of S<sub>2</sub> upper limits from our existing *IUE* data, using a least-squares technique to determine the likelihood that a given spectrum matches the observed S<sub>2</sub> spectrum in comet IRAS-Araki-Alcock at some reduced level. In doing so, we exclude the region of the spectrum around 2890 Å containing the CO<sub>2</sub> B-X doublet. The results of this analysis will be described in detail elsewhere, but we note here that for Halley at closest approach to the Earth on 9 April 1986 ( $\Delta = 0.42$  AU), the derived value of  $Q_{S_2}/Q_{H_2O} \leq 3 \times 10^{-4}$ .

# 6. Other Species

We conclude with a brief resumé of other species whose abundance in the cometary coma would provide new information about the origin and composition of the nucleus ice. Primary amongst these are the noble gases, He, Ne and Ar, whose resonance transitions all lie at wavelengths shortward of 1150 Å (the nominal short-wavelength limit of both IUE and HST). Molecular hydrogen has also been proposed as a possible ice constituent (Bar-Nun and Prialnik 1988), but the most sensitive observations to date near 1608 Å, assuming solar HI Lyman- $\beta$  pumped fluorescence (Feldman and Fastie 1973), only give an upper limit, which is a factor of three higher than that expected from the  $H_2O$  dissociation channel into  $H_2$  and  $O(^{1}D)$  (Dymond 1988). The other species of interest are atomic nitrogen, whose principal resonance transition at 1200 Å is masked by scattered radiation from the strong HI Lyman- $\alpha$  emission at 1216 Å, and O<sup>+</sup> at 834 Å, which should be the dominant ion tail component in CO-deficient comets. The detection of atomic nitrogen is also hindered by a low fluorescence efficiency and by a low inferred abundance of nitrogen-containing molecules in comet Halley (Krankowsky and Eberhardt 1989). A list of emission wavelengths of the important undetected species is given in Table 1. Many will require the capabilities of instrumentation designed for the extreme ultraviolet, such as the Lyman-FUSE mission planned for the mid-1990s.

Species	Wavelength (Å)
He I	584
He II	304
Ne I	736/744
Ar I	867/876
	1048/1067
O II	539, 834
NI	1134, 1200
H <sub>2</sub>	1000-1610

Table 1. Species not yet detected in comae

## Acknowledgements

The preparation of this review was partially supported by NASA grants NAG 5-619 and NSG-5393.

## References

- A'Hearn, M. F., Feldman, P. D., and Schleicher, D. G. 1983, The discovery of S<sub>2</sub> in comet IRAS-Araki-Alcock 1983d, Astrophys. J. (Letters) 274, L99-L103.
- A'Hearn, M. F., Schleicher, D. G., and West, R. A. 1985, Emission by OD in comets, Astrophys. J. 297, 826-836.
- Bar-Nun, A., and Prialnik, D. 1988, The possible formation of a hydrogen coma around comets at large heliocentric distances, Astrophys. J. **324**, L31-L34.
- Bertaux, J.-L. 1986, The UV bright spot of water vapor in comets, Astron. Astrophys. 160, L7-L10.
- Boyarchuk, A. A., Grinin, V. P., Sheikhet, A. I., and Zvereva, A. M. 1987, Pre- and post-perihelion Astron ultraviolet spectrophotometry of Comet Halley: a comparative analysis, Sov. Astron. Lett. 13, 92-96.
- Craven, J. D., and Frank, L. A. 1987, Atomic hydrogen production rates for comet P/Halley from observations with Dynamics Explorer 1, Astron. Astrophys. 187, 351-356.
- Dymond, K. F. 1988, Far-ultraviolet spectroscopy of comet Halley (1986 III), Ph.D. Dissertation, The Johns Hopkins University.
- Dymond, K. F., Feldman, P. D., and Woods, T. N. 1989, Observations of a Greenstein effect in the OI  $\lambda$ 1302 emission of comet Halley, Astrophys. J. **338**, 1115-1121.
- Eberhardt, P., et al. 1987a, The CO and  $N_2$  abundance in comet P/Halley, Astron. Astrophys. 187, 481-484.
- Eberhardt, P., et al. 1987b, The D/H ratio in water from comet P/Halley, Astron. Astrophys. 187, 435-437.
- Feldman, P. D. 1982, Ultraviolet spectroscopy of comae, in "Comets", ed. L. L. Wilkening, Univ. Arizona Press, Tucson, pp. 461-479.
- Feldman, P. D. 1983, Ultraviolet spectroscopy and the composition of cometary ice, Science 219, 347-354.
- Feldman, P. D. 1989, Rocket and satellite observations of the ultraviolet emissions of comet Halley, in "Comet Halley 1986: World-Wide Investigations, Results and Interpretations", Ellis Horwood Ltd., Chichester, in press.
- Feldman, P. D., and Brune, W. H. 1976, Carbon production in comet West (1975n), Astrophys. J. (Letters) 209, L145-L148.
- Feldman, P. D., and Fastie, W. G. 1973, Fluorescence of molecular hydrogen excited by solar extreme ultraviolet radiation, Astrophys. J. (Letters) 185, L101-L104.
- Feldman, P. D., A'Hearn, M. F., and Millis, R. L. 1984, Temporal and spatial behavior of the ultraviolet emissions of comet IRAS-Araki-Alcock (1983d), Astrophys. J. 282, 799-802.

- Feldman, P. D., et al. 1987, IUE observations of comet P/Halley: Evolution of the ultraviolet spectrum between September 1985 and July 1986, Astron. Astrophys. 187, 325-328.
- Festou, M. C., and Feldman, P. D. 1987, Comets, in "Exploring the Universe With the IUE Satellite", ed. Y. Kondo, Reidel, Dordrecht, 101-118.
- Gérard, E., Bockelée-Morvan, D., Bourgois, G., Colom, P., and Crovisier, J. 1987, 18-cm wavelength radio monitoring of the OH radical in comet P/Halley 1982i, Astron. Astrophys. 187, 455-461.
- Kaneda, E., Ashihara, O., Shimizu, M., Takagi, M., and Hirao, K. 1986, Observation of comet Halley by the ultraviolet images of Suisei, Nature **321**, 297-299.
- Kim, S. J., and A'Hearn, M. F. 1989, Sulfur compounds in comets, paper presented at IAU Colloquium No. 116, Comets in the Post-Halley Era, Bamberg, F.R.G., April 24-28, 1989.
- Krankowsky, D., and Eberhardt, P. 1989, Evidence for the composition of ices in the nucleus of comet Halley, in "Comet Halley 1986: World-Wide Investigations, Results and Interpretations", Ellis Horwood Ltd., Chichester, in press.
- Krankowsky, D., et al. 1986, In situ gas and ion measurements at comet Halley, Nature **321**, 326-329.
- Larson, H. P., Weaver, H. A., Mumma, M. J., and Drapatz, S. 1989, Airborne infrared spectroscopy of comet Wilson (1986l) and comparisons with comet Halley, Astrophys. J. 338, 1106-1114.
- McCoy, R. P., Opal, C. B., and Carruthers, G. R. 1986, Far-ultraviolet spectral images of comet Halley from sounding rockets, Nature **324**, 439-441.
- McFadden, L. A., A'Hearn, M. F., Feldman, P. D., Roettger, E. E., Edsall, D. M., and Butterworth, P. S. 1987, Activity of comet P/Halley 23-25 March 1986: IUE observations, Astron. Astrophys. 187, 333-338.
- Moreels, G., et al. 1987, Spectrophotometry of comet P/Halley at wavelengths 275-710 nm from Vega 2, Astron. Astrophys. 187, 551-559.
- Roettger, E. E., Feldman, P. D., A'Hearn, M. F., Festou, M. C., McFadden, L. A., and Gilmozzi, R. 1989, IUE observations of the evolution of comet Wilson (1986), Icarus 80, 303-314.
- Schleicher, D. G., et al. 1986, Comets P/Giacobini-Zinner and P/Halley at high dispersion, in "New Insights in Astrophysics; 8 Years of UV astronomy with IUE", ESA SP-263, 31-33.
- Schleicher, D. G., and A'Hearn, M. F. 1988, The fluorescence of cometary OH, Astrophys. J. 331, 1058-1077.
- Schloerb, F. P. 1988, Collisional quenching of cometary emission in the 18 centimeter OH transitions, Astrophys. J. **332**, 524-530.
- Schloerb, F. P., Claussen, M. J., and Tacconi-Garman, L. 1987, OH radio observations of comet P/Halley, Astron. Astrophys. 187, 469-474.
- Spinrad, H., McCarthy, P. J., and Strauss, M. A. 1986, Oxygen production rates for P/Halley over much of the 1985-1986 apparition, in "Exploration of Halley's Comet", ESA SP-250, vol. 1, 437-438.
- Stewart, A. I. F. 1987, Pioneer Venus measurements of H, O, and C production in comet P/Halley near perihelion, Astron. Astrophys. 187, 369-374.

- Wallis, M. K., and Krishna Swamy, K. S. 1987, Some diatomic molecules from comet P/Halley's UV spectra near spacecraft flybys, Astron. Astrophys. 187, 329-332.
- Weaver, H. A., Mumma, M. J., and Larson, H. P. 1987, Infrared investigation of water in comet P/Halley, Astron. Astrophys. 187, 411-418.
- Whipple, F. L. 1950, A comet model. I. The acceleration of comet Encke, Astrophys. J. 111, 375-394.
- Woods, T. N., Feldman, P. D., Dymond, K. F., and Sahnow, D. J. 1986, Rocket ultraviolet spectroscopy of comet Halley and abundance of carbon monoxide and carbon, Nature 324, 436-438.