The effects of condensed tannins supplementation of foods with different protein content on parasitism, food intake and performance of sheep infected with *Trichostrongylus colubriformis*

Spiridoula Athanasiadou^{1,2}*, Ilias Kyriazakis¹, Frank Jackson² and Robert L. Coop²

¹Animal Nutrition and Health Department, Animal Biology Division, Scottish Agricultural College, West Mains Road, Edinburgh EH9 3JG, UK

²Parasitology Division, Moredun Research Institute, Pentlands Science Park, Bush Loan, Penicuik EH26 0PZ, UK

(Received 5 March 2001 - Revised 23 July 2001 - Accepted 23 August 2001)

The aims of the present study were to investigate (1), the potential anthelmintic properties and (2), the nutritional consequences of commercially available condensed tannins on parasitised sheep fed, *ad libitum*, either a high- or a low-protein food. For this purpose, forty-eight previously parasite-naïve sheep (n 12) were infected with 2000 Trichostrongylus colubriformis larvae/d for a 67-d experimental period. Two experimental foods were made: a low (L), formulated to be inadequate in meeting the requirements of growing sheep for metabolisable protein (MP), and based on wheat, citrus pulp, and oatfeed; a high (H), expected to be above the requirements of growing sheep for MP, based on similar ingredients but supplemented with protected soyabean meal. Two additional foods were made by adding 60 g Quebracho (a condensed tannins (CT) extract)/kg fresh matter to foods L and H (foods LQ and HQ respectively). This level of Quebracho supplementation has been previously shown to reduce the level of parasitism in restrictedly fed, parasitised sheep. The experiment was divided into two periods: period 1 (P_1 , day 1-38) and period 2 (P₂, day 39-67), each one associated with different phases of an intestinal parasitic infection. Six sheep from each group were slaughtered at the end of P_1 , and the remaining sheep were slaughtered at the end of P2 (day 67). Although faecal egg counts (FEC; number of parasite eggs/g faeces) and total egg output were reduced in sheep offered the supplemented foods during P_1 (P<0.05), worm burdens on day 38 were unaltered. Neither *Quebracho* supplementation nor food protein content during P_2 affected FEC and worm burdens. Food intake and performance were higher in sheep offered food HQ compared with sheep offered food H (P < 0.05); no differences were observed in sheep offered foods LQ and L throughout the experiment. The previously shown anthelmintic properties of CT were not observed following ad libitum intake of either low- or high-protein foods supplemented with Quebracho extract. Higher levels of CT supplementation may be required to reduce parasitism and consequently improve the performance of parasitised sheep, when fed ad libitum. Supplementation with CT conferred advantages on the performance of parasitised sheep on a high- but not on a low-protein food.

Food intake: Nematodes: Protein: Quebracho: Sheep: Tannins

The control of helminth infections in both ruminant and non-ruminant farm animals has traditionally been anthelmintic drug-dependent. However, the development of anthelmintic-resistant strains of parasites (Jackson & Coop, 2000), which is particularly prevalent for smallruminant nematodes, the increasing concern for drug residues in animal products and the growth of organic farming systems have increased the need for alternative sustainable approaches to control parasitism. Among the alternatives under consideration, the use of plants with anthelmintic properties appears to be a promising approach for controlling gastrointestinal parasitism in both temperate and tropical climates (Niezen *et al.* 1996). Although many of the active plant metabolites involved have not yet been identified, there is evidence that the consumption of forages high in condensed tannins can reduce parasitism in grazing

Abbreviations: FEC, faecal egg count; FM, fresh matter; H, high-protein food; HQ, high-protein food+*Quebracho* extract; L, low-protein food; LQ, low-protein food+*Quebracho* extract; L₃, infective larvae; MP, metabolisable protein; P₁, period 1; P₂, period 2; VH, very-high-protein food.

^{*} Corresponding author: Dr S. Athanasiadou, fax +44 131 535 3121, email s.athanasiadou@ed.sac.ac.uk

and browsing ruminants (Niezen *et al.* 1998; Hoskin *et al.* 1999). Recent *in vitro* and *in vivo* studies suggest that condensed tannins extracts can affect directly different nematode parasites of sheep and red deer (Molan *et al.* 2000; Athanasiadou *et al.* 2000*a*, 2001).

Condensed tannins are the most widespread fraction of tannins, which are phenolic secondary plant metabolites. The presence of condensed tannins, mainly in the woody and to a lesser extent in the leafy parts of the plants, has been thought to act as a defence against insect and mammalian herbivores (McArthur et al. 1991). Nevertheless, the biological significance of condensed tannins has not been clearly defined, since the consumption of condensed tannins can lead to both detrimental and beneficial consequences in ruminants. High concentrations of condensed tannins in forages have been considered responsible for reducing food digestibility and intake (Barry & Duncan, 1984) of grazing ruminants; on the other hand, moderate concentrations appear to increase wool growth (Wang et al. 1996) without any effect upon food intake of grazing sheep. Regarding the anthelmintic properties of condensed tannins, current research is focused in reducing the level of parasitism and consequently improving performance in parasitised hosts.

In a recent study, a condensed tannins extract (Quebracho extract) was incorporated into a high-protein food and fed to parasitised sheep for a period of 10 weeks (Athanasiadou et al. 2000b). Although parasitic worm burden and faecal egg counts (FEC) were lower in sheep offered the tanninsupplemented foods than in sheep offered the unsupplemented foods, live-weight gain of sheep on both foods was similar throughout the experiment. This was contrary to the expectation that live-weight gain of parasitised sheep offered the supplemented food should have increased, since sheep performance is directly related to the level of parasitism (Coop et al. 1982). These findings were consistent with data from a previous study, where Ouebracho extract was added to both low- and high-protein foods of sheep parasitised with the same nematode (Butter et al. 2000). In this case, condensed tannins supplementation was expected to improve the performance of the host, not only by reducing the level of parasitism, but also by increasing protein availability in the small intestine of the hosts offered the low-protein foods. The latter was expected because condensed tannins have the ability to protect dietary protein from rumen degradation (Mangan, 1988). The unexpected lack of improved performance of sheep in both the above studies was assumed to be attributable to the adverse effects of condensed tannins, especially upon DM digestibility (Butter et al. 2000). Although sheep in both studies were offered high-energy foods, they were not able to overcome this adverse effect of condensed tannins by modifying their intake (Kyriazakis & Emmans, 1995), because they were offered restricted amounts of the foods.

The aim of the present study was to investigate whether *ad libitum* food intake of low- and high-protein foods supplemented with *Quebracho* extract would reduce the level of parasitism in sheep, during the initial worm establishment and when an established parasitic infection was present. To the best of our knowledge, this is the first study where a condensed tannins extract has been offered to parasitised sheep fed *ad libitum*. As a consequence of the

reduced level of parasitism, the performance of parasitised sheep was expected to be improved. The benefit on the performance of sheep was expected to be larger in sheep offered the low-protein-supplemented food than in those offered the high-protein-supplemented food, as the former could also benefit from the extra protein released postruminally. We hypothesised that when tannin-supplemented foods were offered *ad libitum*, sheep would have the opportunity to eat to the extent required to overcome any adverse consequences of condensed tannins upon digestibility.

Materials and methods

Animals

Fifty-four Texel × Greyface female sheep were used. They were reared indoors under conditions that minimised the likelihood of nematode infections. After weaning at 8 weeks of age (mean live-weight 29.5 (sD 4.60) kg), they were transferred to individual pens. The experimental unit was a concrete-floored animal shed and contained two rooms of forty-eight and sixteen pens respectively. Sheep were randomly allocated to forty and fourteen pens of each room respectively. All pens contained a food trough and either a water bowl or an automatic drinker, which gave free and continuous access to water. Sheep also received a minimum of 16 h artificial light/d. The experiment took place from July to September 1999 at latitude 51° N.

Once penned, sheep were injected with a coccidiostat (Bimalong 25%, 2ml subcutaneously; Cross Vetpharm Group Ltd, Dublin) and a Clostridia/*Pasteurella* vaccine (Heptavac, 2ml subcutaneously; Hoechst Roussel Vet Ltd, Milton Keynes, Bucks.). During a 2-week acclimatisation period they were offered a high-quality pre-experimental food *ad libitum*, with 876 g DM and a calculated yield of 102 g metabolisable protein (MP) and 11.7 MJ metabolisable energy/kg DM. One week before the start of the experiment, sheep were drenched with benzamidazole (Panacur 10%; Hoechst Roussel Vet Ltd, Milton Keynes, Bucks.) at 0.2 ml/kg live weight.

Condensed tannins

Cold-soluble Quebracho extract was used as the source of condensed tannins (Quebracho ATO; Roy Wilson Dickson Ltd, Chester, Ches.). This type of Quebracho extract contains 793 g condensed tannins/kg DM and a small amount of simple phenolics. It is a fine powder, which in the present experiment was added in the foods of sheep at 60 g/kg fresh matter (FM), before pelleting. The above concentration was comparable with concentrations of condensed tannins found in plants, and has been considered responsible for reducing the parasitic burden of infected sheep when included in their foods (Athanasiadou et al. 2000b). As certain types of condensed tannins are sensitive to oxidation at temperatures around 100°C (Larrauri et al. 1997), the pelleting of the foods was performed at the lowest possible temperature (approximately 80°C), similar to temperatures used in previous studies (Athanasiadou et al.

2000*b*; Butter *et al.* 2000), where the anthelmintic properties of *Quebracho* have been observed.

Experimental foods

Three basal foods were formulated (Table 1). Foods L, H and VH were calculated to yield 49, 115 and 148 g MP/kg DM respectively and were formulated to be isoenergetic. Food L was formulated to be inadequate in meeting the MP requirements of growing sheep, when offered ad libitum, but also inadequate for an optimum microbial growth in the rumen (Agricultural Research Council, 1980). Foods H and VH were formulated to be above the MP requirements in growing sheep. Food VH was included to ensure that food H was indeed not limiting for growth, as parasitism imposes nutrient (protein) demands on the host. If these increased requirements are not met, then not only the growth of the animal would be penalised, but also its ability to maintain an effective immune response would be compromised (Coop & Kyriazakis, 1999) In addition, foods L and H were supplemented with 60 g Quebracho extract/kg FM to form foods LQ and HQ respectively.

Before pelleting the foods, a quantity from each food was supplemented with 19.6 g acid insoluble ash (Fine; BDH, Lutterworth, Leics.)/kg FM, as a marker to estimate DM digestibility of the foods (see p. 700).

Infective larvae

Sheep were trickle-dosed with infective larvae (L₃) of *Trichostrongylus colubriformis*, a common intestinal nematode of sheep in temperate climates. L₃ were harvested using a standard Baerman procedure after a 10-d incubation period ($20-21^{\circ}$ C) of faeces collected from monospecifically infected donor sheep. The strain used to infect the donor

sheep was the Moredun ovine anthelmintic susceptible strain. Following the harvesting of L_3 , larvae were maintained in tap water (1000 L_3 /ml) at 4°C, until oral administration to sheep.

Experimental design

One day before the start of the experiment, sheep were allocated into one of five groups, taking into account their live weight (mean live weight $32 \cdot 2 (\text{SD} 5 \cdot 23) \text{ kg}$). From day 1 of the experiment, sheep from each group were offered one of the five experimental foods *ad libitum* (*n* 12 for L, LQ, H, and HQ groups; *n* 6 for VH group). Sheep were infected with 2000 L₃ *T. colubriformis*/d, 5 d/week, throughout a 67-d experimental period. This intake of larvae is within the range that young sheep may ingest through grazing moderately contaminated pasture, and is capable of establishing a subclinical infection in growing sheep (Coop *et al.* 1979; Kyriazakis *et al.* 1994).

The experiment was divided into two periods: P_1 (days 1-38) and P₂ (days 39-67). In T. colubriformis infections the first period has been associated with high worm establishment (acquisition of immunity) in previously parasite-naïve sheep (Dobson et al. 1990a). At the end of this period (day 38) six sheep from groups L, LQ, H and HQ were slaughtered and their intestines removed for worm recovery (see pp. 702–703). This was expected to provide evidence for a reduced level of parasitism attributable to a direct anthelmintic effect of condensed tannins. During P₂, the acquired immunity of the host is expected to be expressed (Dobson et al. 1990b); hosts reduce the numbers of incoming larvae and the fecundity of adult worms, and eventually reject the adult worm population. On the last day of the experiment (day 67) all remaining sheep were slaughtered and their small intestines removed for worm

 Table 1. Ingredients and composition of low- (L), high- (H) and very high- (VH)

 protein foods offered ad libitum to 10-week-old sheep trickle-infected with 2000

 Trichostrongylus colubriformis infective larvae/d

L	Н	VH
350	276	170
194	207	207
347	210	160
0	100	200
0	98	155
25	25	25
50	50	50
10	10	10
9	4.2	1.1
13	18	20
2.5	2.5	2.5
874	877	879
80	188	228
11.4	11.4	11.4
10.3	10.3	10.3
59	104	133
11	49	82
	350 194 347 0 25 50 10 9 13 2.5 874 80 11.4 10.3 59	350 276 194 207 347 210 0 100 0 98 25 25 50 50 10 10 9 4·2 13 18 2·5 2·5 874 877 80 188 11·4 11·4 10·3 10·3 59 104

* CMS 20 soluble condensed molasses supplied by Internal, Cobham, Surrey, UK.

† Minerals and vitamins mix supplied by Scotmin Ltd, Ayr, Scotland, UK.

recovery. Information expected to be obtained during the second experimental period was related to possible further reduction in level of parasitism and as a consequence improved performance of parasitised sheep.

In order to estimate the DM digestibility of the foods, sheep were introduced to the foods that contained the marker on days 15 and 45 of the experiment. The first week was considered a period of acclimatisation and faecal samples were collected during 5-d periods of P_1 (days 22–27) and P_2 (days 52–57) of the experiment (see p. 700).

Measurements

Food intake was recorded daily. Food refusals were weighed early in the morning and then the food troughs were refilled with fresh food. Sheep were weighed on the first day of each week before the morning feeding; last live-weight recording was conducted on day 64 of the experiment. Faecal samples were collected on the third day of each week directly from the rectum; they were then either processed immediately or stored at 4°C and processed within 2 d. Nematode eggs/g fresh faeces were estimated using a modified flotation technique (Christie & Jackson, 1982); polyallomer centrifuge tubes (Beckman Coulter UK Ltd, High Wycombe, Bucks, UK) were used to separate the meniscus containing the eggs.

For determination of DM digestibility, faecal samples of 10-15 g were collected daily from each sheep, during days 22-27 and 52-57. At the end of the collection periods, faeces were stored at -20° C until analysis for acid-insoluble ash. DM of the faeces was determined for each sheep for every day of the collection periods to determine total egg output (see p. 704). Samples from each collection period were mixed thoroughly for each sheep and

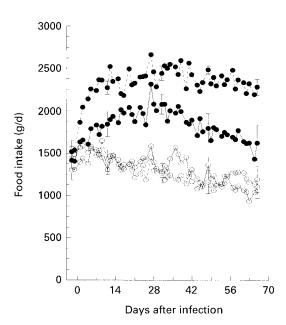


Fig. 1. Daily voluntary food intake of sheep parasitised with 2000 *Trichostrongylus colubriformis* infective larvae/d, 5 d/week, and offered either a low- (\bigcirc) or a high- (•) protein food supplemented with either 0 (—) or 60 g (---) *Quebracho* extract/kg fresh matter. The vertical bars indicate standard errors.

subsamples were used for analysis. Food digestibility was estimated by calculating the amount of acid-insoluble ash contained in the foods and faeces during the two faecal collection periods of the experiment. The ash residue of the samples was estimated by incineration at 500°C. Acid-insoluble ash was determined after washing the ash residue of the foods or faeces by HCl (25 ml HCl/100 ml water) (Helrich, 1990).

Following the estimates of DM digestibility, total faecal output and total egg output were calculated. Total faecal output was expressed in g dry faeces/d. Total egg output represented the total amount of *T. colubriformis* eggs excreted daily (eggs in DM faeces/d). This is considered a more reliable indicator for monitoring the parasitic infection than FEC, which is a concentration number.

At slaughter, the small intestines of sheep were ligated, removed and the worms were recovered from digesta and the intestinal mucosa following incubation in physiological saline (8.5 g NaCl/l) at 37°C for 4 h. The total worm burden and sex ratios were estimated from 2% samples of digesta and mucosal digest from each sample. *Per capita* fecundity was calculated by dividing the FEC recorded the day before slaughter by the number of female worms recovered on the slaughter day; this is widely used as an indicator of the fecundity of female worms.

Statistical analysis

All data collected were analysed by Genstat 5, release 3.2 (Lawes Agricultural Trust, 1993). Before any further analysis, comparisons were made between sheep offered foods H and VH over the 67-d experimental period (n 6) to ensure food H was indeed not limiting for the growth of parasitised sheep. Following this, statistical analysis focused on data from L, LQ, H and HQ groups.

Live-weight gain (g/d) was determined by linear regression for each sheep. During days 15-27 and 45-57, when sheep were offered the foods that contained the marker, daily food intake was corrected for the consumption of acid-insoluble ash. Live-weight gain, mean food intake and food conversion efficiency for groups L, LQ, H and HQ were analysed (1), for P_1 and P_2 with six sheep per treatment (sheep that remained in the experiment throughout), by a two-way ANOVA within a repeated measurement analysis (split plot), using protein level and Quebracho extract as factors, and (2), for P_1 only, with twelve sheep per treatment by a two-way ANOVA using the protein level and Quebracho extract as factors. The latter analysis was performed to benefit from increased statistical power during this period $(n \ 12)$. Digestibility and total faecal and egg output were analysed as above: for the two faecal collection periods (*n* 6, days 22-27 and 52-57 of the experiment) by a repeated measurement structure, or for the first collection period only (n 12, days 22–27).

FEC were analysed separately for P_1 (*n* 12) and for the whole experimental period (P_1 and P_2 , *n* 6 for sheep that remained in the experiment throughout), by an antedependence model for repeated measurements (Kenward, 1987) with protein level and *Quebracho* extract in the foods as factors. Worm burden and *per capita* fecundity were analysed by two-way ANOVA with protein level and

Quebracho as factors for each slaughter point separately. FEC, worm burden, *per capita* fecundity and total faecal and egg output were transformed before analysis ($\log x + 1$) to stabilise the variance. For transformed data, back-transformed means with 95 % CI (lower and upper limit) are reported.

Results

In most cases, the results obtained by the two-way ANOVA for P_1 (*n* 12) were not different from those obtained by the repeated measurement analysis (P_1-P_2). Unless otherwise stated, results from P_1 will not be reported separately.

Food intake

Daily food intake of sheep offered L, LQ, H and HQ over the whole experimental period $(n \ 6)$ is presented in Fig. 1. There were no differences observed between sheep offered foods H and VH (mean over the whole experimental period, 1813 v. 1937 g/d respectively; SED 245 g/d). Sheep offered the H foods (H and HQ foods) had higher mean food intake compared with sheep offered the L foods (L and LQ foods) over the whole experiment (Table 2). Average effect of Quebracho supplementation was statistically significant. However, a significant protein \times Quebracho interaction indicated that sheep offered food HQ had significantly higher intake compared with sheep offered food H, whereas the intakes of sheep offered foods LQ and L were very similar. Mean food intake of all sheep was significantly decreased during P2 compared with P1. Interactions with period were not significant.

Live-weight gain and food conversion efficiency

Sheep offered foods H and VH had similar live-weight gain throughout the experimental period (mean live-weight gain, 199 v. 207 g/d respectively; SED 52 g/d). Although sheep (n 12) offered the *Quebracho*-free foods showed significantly higher live-weight gain than sheep offered the Quebrachocontaining foods (218 v. 174 g/d respectively, SED 17 g/d, $P \le 0.05$) during P₁, this effect was not significant over the whole experimental period (Table 2, where n 6). Sheep on the H foods showed higher live-weight gain compared with sheep on the L foods over P_1 and P_2 . A significant protein \times Quebracho interaction indicated that sheep offered food HQ had significantly higher live-weight gain compared with sheep offered food H, whereas live weights of sheep offered foods LQ and L were similar. Live-weight gain during P₂ was significantly reduced in all sheep compared with liveweight gain during P₁. However, the reduction in liveweight gain of sheep offered the H foods was significantly more pronounced compared with the reduction in sheep offered the L foods. In addition, the reduction observed in live-weight gain of sheep during P2 was more severe in sheep offered Quebracho-free foods than in sheep offered Quebracho-containing foods.

Food conversion efficiencies of sheep offered L, LQ, H and HQ foods throughout the experiment are also reported in Table 2. Although during P₁ (*n* 12) sheep on *Quebracho*-free foods converted food significantly more efficiently than sheep on *Quebracho*-containing foods (0·122 v. 0·083 g gain/g food respectively; SED 0·009 g gain/g food, P < 0.001), this effect only tended to be significant during P₁ and P₂ (P=0.093, where *n* 6). Sheep offered the H foods converted food significantly more efficiently compared with sheep offered the L foods over P₁ and P₂. However, sheep offered food LQ tended to convert

 Table 2.
 Mean voluntary food intake (VFI), live-weight gain (LWG) and food conversion efficiency (FCE) of sheep infected with 2000 *Trichostrongylus colubriformis* infective larvae/d and offered foods low (L) or high (H) in protein supplemented (+) or not (-) with 60 g *Quebracho* extract per kg FM, throughout a 67-d experimental period*

Time period†	Protein	Quebracho	VFI (g/d)	LWG (g/d)	FCE (g gain/g food)
P ₁ (<i>n</i> 6)	L	_	1410	132	0.094
		+	1353	51	0.037
	Н	_	1936	297	0.152
		+	2400	323	0.134
$P_{2}(n 6)$	L	_	1170	44	0.031
		+	1181	44	0.032
	Н	_	1734	100	0.051
		+	2373	168	0.071
SED			164	32.3	0.015
Statistical significance (P):					
Quebracho			<0.05	>0.1	<0.1,>0.05
Protein			<0.001	<0.001	<0.001
Time period			<0.001	<0.001	<0.001
Quebracho × protein			<0.02	<0.02	<0.1, >0.05
<i>Quebracho</i> ×time period			>0.1	<0.05	<0.01
Protein×time period			>0.1	<0.001	<0.01
Three-way interaction			>0.1	>0.1	>0.1

^{*} For details of diets and procedures, see Table 1 and p. 698.

701

https://doi.org/10.1079/BJN2001468 Published online by Cambridge University Press

[†]P₁ has been associated with high worm establishment (days 1–38) and P₂ has been associated with the expression of host immunity towards parasites (days 39–67).

food less efficiently than sheep on food L, whereas sheep on H and HQ foods had similar food conversion efficiencies (P=0.074). Although sheep from all feeding treatments converted food less efficiently during P₂ compared with P₁, the reduction in food conversion efficiency during P₂ was significantly more pronounced in sheep offered the H foods compared with those offered the L foods. In addition, the reduction observed in food conversion efficiency of sheep during P₂ was significantly more severe in those offered the *Quebracho*-free foods compared with sheep offered the *Quebracho*-containing foods.

Digestibility and total faecal output

DM digestibility and backtransformed data of mean faecal output are presented in Table 3. DM digestibility and total faecal output of sheep offered foods H and VH were similar over the whole experimental period (digestibility 0.70 v. 0.76; SED 0.05 for sheep offered H and VH foods respectively). The addition of *Quebracho* extract did not alter DM digestibility. There was a significant increase in digestibility of all foods on days 52–57, compared with digestibility observed during days 22–27. Period × *Quebracho* interaction did not affect DM digestibility.

Mean faecal output was significantly higher in sheep offered the H foods compared with sheep offered L foods. A significant reduction in total faecal output was observed during days 52-57 compared with days 22-27 of the experiment. This reduction was significantly more pronounced in sheep offered the L foods (days 22-27, 476 (95 % CI 428, 528) v. days 52-57, 213 (95 % CI 191, 236) g dry faeces/d) compared with sheep offered the H foods (days 22-27, 676 (95 % CI 594, 770) v. days 52-57, 508 (95 % CI 445, 578) g dry faeces/d). The addition of

Quebracho extract in the foods did not affect the total faecal output of sheep throughout the experiment.

Faecal egg counts and total egg output

FEC of sheep offered foods H and VH were similar during P₁ and P₂ (e.g. day 59 of the experiment, 503 (95 % CI 320, 788) v. 940 (95 % CI 600, 1470) eggs/g faeces respectively). Backtransformed FEC of sheep offered L, LQ, H and HQ foods for P₁ (*n* 12), and P₁ and P₂ (*n* 6) are presented in Fig. 2 (a and b). During P₁, sheep offered the *Quebracho*-containing foods had significantly lower FEC compared with sheep offered the *Quebracho*-free foods (Fig. 2(a)). There were no differences in FEC of sheep offered L or H foods, and protein × *Quebracho* interaction was not significant during P₁. There were no differences observed in FEC of sheep offered foods that differed in protein level or *Quebracho* content, over P₁ and P₂ (Fig. 2(b)).

Backtransformed total egg outputs of sheep are presented in Table 3. Total egg outputs of sheep offered foods H and VH were similar (for days 52–57, 7·2 (95 % CI 5·2, 10·0) v. 10·5 (95 % CI 7·6, 14·6) × 10⁴ eggs/d, respectively). Sheep offered the *Quebracho*-containing foods tended to have lower total egg output compared with sheep offered the *Quebracho*-free foods. A significant protein × period interaction indicated that sheep on the H foods increased their total egg output during days 52-57 (6·3 (95 % CI 5·0, 8·1) × 10⁴ eggs/d), compared with days 22-27 (3·0 (95 % CI 2·4, 3·6) × 10⁴ eggs/d); sheep offered the L foods had similar egg output during both periods (3·0 (95 % CI 2·4, 3·8) v. 4·2 (95 % CI 3·4, 5·1) × 10⁴ eggs/d respectively).

Table 3. Mean dry matter digestibility, total faecal output (TFO, backtransformed data) and total egg output (TEO, backtransformed data), calculated by the addition of acid-insoluble ash in the foods of sheep infected with 2000 *Trichostrongylus colubriformis* infective larvae/d and offered foods low (L) or high (H) in protein supplemented (+) or not (-) with 60 g *Quebracho* extract per kg FM, throughout a 67-d experimental period*

Time period	Protein	Quebracho	Digestibility (kg digested DM/kg food DM)	TFO† (g dry faeces/d)	TEO (×10 ⁴)† (eggs excreted/d
Days 22–27	L	_	0.59	578	5.4
		+	0.58	539	3.6
	Н	_	0.63	713	5.6
		+	0.67	765	2.9
Days 52–57	L	_	0.78	239	3.4
		+	0.81	214	3.3
	Н	_	0.77	376	7.3
		+	0.72	619	10.6
SED			0.06	_	_
Statistical significance (P):					
Quebracho			>0.1	>0.1	<0.1, >0.05
Protein			>0.1	<0.001	>0.1
Time period			<0.001	<0.001	>0.1
<i>Quebracho</i> ×protein			>0.1	>0.1	>0.1
Quebracho×time period			>0.1	>0.1	>0.1
Protein × time period			<0.1,>0.05	<0.01	<0.05
Three-way interaction			>0.1	>0.1	>0.1

* For details of diets and procedures, see Table 1 and p. 698.

† For the 95 % CI, see p. 702.

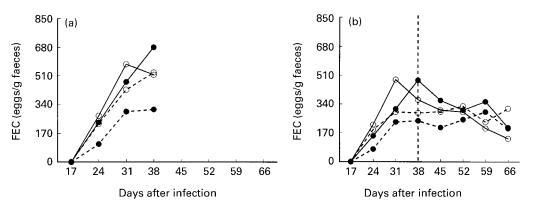


Fig. 2. Backtransformed means of faecal egg counts (FEC) of sheep infected with 2000 *Trichostrongylus colubriformis* infective larvae/d, 5 d/week, and offered either a low- (\bigcirc) or a high- (\bullet) protein food, supplemented with either 0 (\bigcirc) or 60 g (---) *Quebracho* extract/kg fresh matter during (a) period 1 (days 1–38, *n* 12) and (b) period 2 (days 39–67, *n* 6). For indication of the variation within each treatment (95 % CI), see p. 702.

Worm burdens and per capita fecundity

At the first slaughter point (day 38) worm burdens, sex ratio and immature stages of parasites between sheep on different feeding treatments were very similar (Fig. 3(a)). At the end of the experiment (day 67) worm burdens between sheep offered foods H and VH were similar (total worm burden, 13 945 (95 % CI 12 502, 15 555) v. 12 639 (95 % CI 12 331, 14098) worms respectively). Worm numbers recovered from sheep offered the L foods were significantly lower compared with worm numbers recovered from sheep offered the H foods (11 550 (95% CI 10 492, 14 696) v. 15533 (95% CI 14110, 17100) worms respectively, P < 0.05). Sheep that consumed Quebracho-containing foods had higher worm burdens than sheep on Quebracho-free foods (16030 (95 % CI 14637, 17553) v. 11133 (95 % CI 10 166, 13 998) worms respectively, P<0.01). The protein \times *Quebracho* interaction was not significant.

There was no difference observed in the fecundity of worms between sheep offered foods H and VH. *Per capita* fecundity of female worms, at the end of P_1 , was lower in

sheep offered the H foods, compared with sheep offered the L foods (0.09 (95% CI 0.07, 0.10) v. 0.12 (95% CI 0.11, 0.14) eggs/female respectively, P < 0.05). However, a significant protein × *Quebracho* interaction was present indicating that fecundity of female worms was lower in sheep offered food HQ than in sheep offered food H (0.05 (95% CI 0.03, 0.06) v. 0.12 (95% CI 0.11, 0.14) eggs/female respectively, P < 0.001); *per capita* fecundity of female worms was similar in sheep offered foods L and LQ. Fecundity of female worms at the end of the experiment was not affected by protein or *Quebracho* extract in the foods of sheep.

Discussion

To the best of our knowledge, this is the first experiment where the consequences of *ad libitum* intake of foods supplemented with a condensed tannins extract on parasitism of sheep were investigated. The *ad libitum* intake of parasitised sheep on either high- or low-protein foods supplemented with *Quebracho* extract did not cause

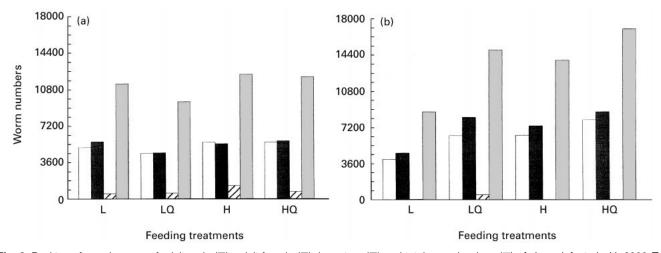


Fig. 3. Backtransformed means of adult male (\Box), adult female (\blacksquare), immature (\boxtimes) and total worm burdens (\blacksquare) of sheep infected with 2000 *Trichostrongylus colubriformis* infective larvae/d, 5 d/week, and offered either a low- (L) or a high- (H) protein food, or the L and H foods supplemented with 60 g *Quebracho* extract/kg fresh matter (LQ and HQ respectively) at the end of (a) period 1 (day 38, *n* 6) and (b) the end of period 2 (day 67, *n* 6). For indication of the variation within each treatment (95 % CI), see pp. 702–703.

703

the expected reduction in the level of intestinal parasitism in sheep. Such a reduction has been previously seen on parasitised sheep offered *Quebracho*-supplemented foods, on a food-restricted basis. As a result, the performance of sheep offered the supplemented and unsupplemented foods was similar. Although the performance of sheep offered the low-protein food supplemented with *Quebracho* extract was expected to be further improved due to the extra protein flow in their small intestine, the results did not support this hypothesis either.

Faecal egg counts and worm burden

An 'anthelmintic' effect of Quebracho extract towards T. colubriformis was only evident on FEC of sheep offered the Quebracho-containing foods, during the first experimental period (days 1-38). The reduction in FEC could be attributed to a dilution of the faeces, due to the addition of the 'inert' Quebracho extract in foods LQ and HQ. However, since total egg output was also reduced during P_1 , the reduction in FEC observed during the same period should be mainly ascribed to the effects of condensed tannins. Since this reduction was observed within the first 5 weeks of the infection, it is likely that it could be attributed to a direct effect of Quebracho towards the parasites per se and was not a consequence of an enhanced immune response, that could result from an increased protein flow (van Houtert et al. 1995). In addition, it appears that only the fecundity or the egg-laying ability of female worms was affected by Quebracho extract, which is in agreement with previous observations (Athanasiadou et al. 2000b), since worm burdens recovered at day 36 of the experiment were not reduced by the consumption of the supplemented foods.

The lack of a direct anthelmintic effect of Quebracho extract on worm burden at the end of P₁ and P₂, and on FEC during P₂ contradicts previous evidence for a direct effect of Quebracho towards a T. colubriformis population over a 10-week experimental period (Athanasiadou et al. 2000b). In the previous study, FEC and worm burdens were reduced in sheep offered foods that contained similar amounts of *Quebracho* extract to the present study (60 g/kg). However, sheep were offered restricted amounts of supplemented foods (about 80% of their expected *ad libitum* food intake), whereas in the present study they were offered the supplemented foods ad libitum. It has been reported that animals can consume a high proportion of their intake (80– 90% of the expected ad libitum intake) within a short period of time when they are fed restrictedly, whereas they spread their food consumption throughout the day when they are fed ad libitum (Bornett et al. 2000). It is possible that condensed tannins need to reach a certain concentration in the gastrointestinal tract of sheep to be effective towards parasites and this might not be easily achieved via ad *libitum* feeding. In addition, *ad libitum* intake can lead to increased flow rates of digesta (Grovum & Hecker, 1973), which would reduce the retention time of condensed tannins in the digestive tract, and thus render them less effective against parasites. Increased food intake has also been considered responsible for reduced efficacy of anthelmintic drugs in sheep due to increased digesta passage rate (Ali & Hennessy, 1995).

The surprising consequences of low protein nutrition on the parasitic burden of sheep during P_2 also merits discussion. The second experimental period (day 39-67) has been associated with the expression of immunity in previously naïve sheep (van Houtert et al. 1995). During this period, high protein nutrition is expected to enhance immunity and contribute to a reduction in the level of parasitism (Coop & Kyriazakis, 1999). In the present study worm burdens recovered at the end of the experiment, were lower in sheep offered food L rather than H. This result was probably due to the very low protein intake of sheep offered food L; they ingested 2 g MP/kg live weight during P_1 and only 1.2 g MP/kg live weight during P₂. To the best of our knowledge, the effects of such low protein intake have not been previously addressed in parasitised sheep. Such very low protein intakes could have led to changes in the natural environment of the parasites. Since parasites have very specific nutritional demands (Matthews, 1998), which are independent of those of the host, failure to meet them could cause reduction in their survival and/or maturation (Bundy & Golden, 1987). In addition, low protein nutrition may alter the biochemistry and/or the physiology of the gut and create an unsuitable environment for the establishment and/or the survival of parasites. It is evident from the above that the negative relationship between host protein nutrition and parasitism might not be linear, as has been previously suggested (Datta et al. 1998).

Food intake, DM digestibility and performance

The addition of *Quebracho* extract at 60 g/kg FM in the foods did not reduce DM digestibility in the present study. Evidence in the literature is inconclusive about the relationship between condensed tannins and digestibility. Previous studies have reported a reduced DM digestibility (Dawson et al. 1999) and an increased total faecal output (Butter et al. 2000) in rats and sheep offered Quebrachosupplemented foods, which is contrary with the findings of the present experiment. The differences observed between the latter and the present studies could be attributed to the different markers used to estimate the digestibility (Thonney et al. 1985), or to possible adaptation of the sheep digestive tract to tannins. However, the latter does not seem possible, as relevant experimental evidence (Butter et al. 2000) has indicated that such an adaptation had not occurred in parasitised sheep, following 5 weeks of Quebracho intake. Interestingly, although digestibility and intakes of sheep offered foods LQ and L were similar, sheep offered food LQ had lower live-weight gain than sheep on food L. This could be due to possible loss of endogenous protein, as will be discussed later.

Voluntary food intake and performance were identical in sheep offered foods H and VH; this confirmed that protein intake was not limiting the performance of parasitised sheep offered food H. However, food intake of sheep offered HQ was approximately 20 % higher compared with food intake of sheep offered H and VH. This percentage was higher than the dilution caused to food H by the addition of *Quebracho* (6 % w/w). It is suggested that the increased intake of sheep offered food HQ, compared with sheep offered food H, was possibly a mechanism to compensate for dietary or endogenous protein loss caused by condensed tannins. Although condensed tannins have the ability to increase protein availability in the small intestine of the host (Barry & McNabb, 1999*a*), recent studies have suggested that the absorption of non-NH₄-N in the small intestine of sheep may be reduced following consumption of *Quebracho* extract (Komolong *et al.* 2001). This suggests that some of the dietary protein ingested by sheep may not be absorbed and could be excreted, whilst bound to condensed tannins. The 20% increase in food intake of sheep would have undoubtedly led to an increased gut fill, which could have been greatly responsible for the increased live-weight gain seen on this treatment.

If we accept that sheep on food HQ increased their intake to overcome possible losses of endogenous protein, the question arises as to why sheep offered food LO did not also increase their intake. The expectation was that sheep on the low-protein-supplemented food would increase their intake to at least account for the Quebracho dilution, as their food was highly digestible. It is possible that sheep on food LQ could not achieve this, due to the adverse consequences of condensed tannins on rumen microflora (McAllister et al. 1994). Such effects would arise from either the accentuation of N deficiency for the growth of rumen microbial population or directly from condensed tannins excess. Although the daily amount of Quebracho extract consumed by sheep offered food LQ was lower (70 g/d) compared with that of sheep on food HQ (140 g/d), most of the condensed tannins in the rumen of sheep on food HQ would be expected to be present in complexes with dietary protein, due to dietary protein excess (Barry & McNabb, 1999b). On the other hand, most condensed tannins present in the rumen of sheep on food LQ would be expected to be free to bind to microbial protein, due to the lack of dietary protein. High concentrations of free condensed tannins have been considered responsible for inhibiting and/or reducing the growth of rumen micro-organisms (Jones et al. 1994; Titus et al. 2000).

Previous studies have provided evidence for the anthelmintic properties of condensed tannins when consumed by parasitised sheep, either under restricted feeding conditions (Athanasiadou et al. 2000b; Butter et al. 2000), or under grazing conditions (Niezen et al. 1998). The present experiment was performed to investigate whether ad libitum food intake of foods supplemented with condensed tannins from Quebracho extract can reduce the level of parasitism and consequently improve the performance of sheep infected with T. colubriformis. The results indicate that the level of gastrointestinal parasitism in sheep may not be affected following ad libitum intake of foods supplemented with Quebracho extract, at the previously suggested level of supplementation (Athanasiadou et al. 2000b). It is concluded that another factor which could influence the anthelmintic properties of condensed tannins, besides their type and the amount offered to parasitised animals (Niezen et al. 1998; Athanasiadou et al. 2001), is the feeding regimen of parasitised sheep. An investigation into the anthelmintic properties of different condensed tannins, including Quebracho, under different feeding strategies seems to be an area where effort could be usefully diverted.

Acknowledgements

The authors wish to acknowledge the technical and scientific support teams of the Animal Biology Division, Scottish Agricultural College and the Parasitology Division, Moredun Research Institute, and Mr D. Allcroft (Biomathematics and Statistics Scotland) for his statistical advice. S. Athanasiadou is grateful to the Hellenic State Scholarship Foundation for the provision of a postgraduate scholarship. The Scottish Agricultural College and Moredun Research Institute receive financial support from the Scottish Executive, Environment and Rural Affairs Department.

References

- Agricultural Research Council (1980) *The Nutrient Requirement of Ruminant Livestock*, Farnham Royal: Commonwealth Agricultural Bureaux.
- Ali DN & Hennessy DR (1995) The effect of level of feed intake on the pharmacokinetic disposition of oxfendazole in sheep. *International Journal for Parasitology* **25**, 63–70.
- Athanasiadou S, Kyriazakis I, Jackson F & Coop RL (2000*a*) Effect of short term exposure to condensed tannins on adult *Trichostrongylus colubriformis*. *Veterinary Record* **146**, 728–732.
- Athanasiadou S, Kyriazakis I, Jackson F & Coop RL (2000b) Consequences of long-term feeding with condensed tannins on sheep parasitised with *Trichostrongylus colubriformis*. *International Journal for Parasitology* **30**, 1025–1033.
- Athanasiadou S, Kyriazakis I, Jackson F & Coop RL (2001) Direct anthelmintic effects of condensed tannins towards different gastrointestinal species: *in vitro* and *in vivo* studies. *Veterinary Parasitology* **99**, 205–219.
- Barry TN & Duncan SJ (1984) The role of condensed tannins in the nutritional value of *Lotus pedunculatus* 1. Voluntary intake. *British Journal of Nutrition* 51, 485–491.
- Barry TN & McNabb WC (1999*a*) The implications of condensed tannins on the nutritive value of temperate forages fed to ruminants. *British Journal of Nutrition* **81**, 263–272.
- Barry TN & McNabb WC (1999b) The effect of condensed tannins in temperate forages on animal nutrition and productivity. In *Tannins in Livestock and Human Nutrition*, pp. 30–35 [JD Brooker, editor]. Canberra: Australian Centre for International Agricultural Research.
- Bornett HLI, Morgan CA, Lawrence AB & Mann J (2000) The flexibility of feeding patterns in individually housed pigs. *Animal Science* **70**, 457–469.
- Bundy DAP & Golden MHN (1987) The impact of host nutrition on gastrointestinal helminth populations. *Parasitology* **95**, 623– 635.
- Butter NL, Dawson JM, Wakelin D & Buttery PJ (2000) Effect of dietary tannin and protein concentration on nematode infection (*Trichostrongylus colubriformis*) in lambs. *Journal of Agricultural Science* 134, 89–99.
- Christie M & Jackson F (1982) Specific identification of Strongyle eggs in small samples of sheep faeces. *Research in Veterinary Science* **32**, 113–117.
- Coop RL, Angus KW & Sykes AR (1979) Chronic infection with *Trichostrongylus vitrinus* in sheep. Pathological changes in the small intestine. *Research in Veterinary Science* 26, 363–371.
- Coop RL & Kyriazakis I (1999) Nutrition-parasite interaction. *Veterinary Parasitology* **84**, 187–204.
- Coop RL, Sykes AR & Angus KW (1982) The effect of three levels of intake of Ostertagia circumcincta larvae on growth rate, food intake and body composition of growing lambs. Journal of Agricultural Science 98, 247–255.

- Datta FU, Nolan JV, Rowe JB & Gray GD (1998) Protein supplementation improves the performance of parasitised sheep fed a straw-based diet. *International Journal for Parasitology* 28, 1269–1278.
- Dawson JM, Buttery PJ, Jenkins D, Wood CD & Gill M (1999) Effects of dietary *Quebracho* tannin on nutrient utilisation and tissue metabolism in sheep and rats. *Journal of the Science of Food and Agriculture* 79, 1423–1430.
- Dobson RJ, Waller PJ & Donald AD (1990a) Population dynamics of *Trichostrongylus colubriformis* in sheep: The effect of infection rate on loss of adult parasites. *International Journal for Parasitology* 20, 359–363.
- Dobson RJ, Waller PJ & Donald AD (1990b) Population dynamics of *Trichostrongylus colubriformis* in sheep: The effect of infection rate on the establishment of infective larvae and parasite fecundity. *International Journal for Parasitology* 20, 347–352.
- Grovum WL & Hecker JF (1973) Rate of passage of digesta in sheep: 2. The effect of level of food intake on digesta retention times and on water and electrolyte absorption in the large intestine. *British Journal of Nutrition* **30**, 221–230.
- Helrich K (editor) (1990) Official Methods of Analysis of the Association of Official Analytical Chemists. Arlington, VA: Association of Official Analytical Chemists.
- Hoskin SO, Barry TN, Wilson PR, Charleston WAG & Hodgson J (1999) Effects of reducing anthelmintic input upon growth and faecal egg and larval counts in young farmed deer grazing chicory (*Chicorium intybus*) and perennial ryegrass (*Lolium perenne*)/white clover (*Trifolium repens*) pasture. Journal of Agricultural Science **132**, 335–345.
- Jackson F & Coop RL (2000) The development of anthelmintic resistance in sheep nematodes. *Parasitology* **120**, S95–S107.
- Jones GA, McAllister TA, Muir AD & Cheng KJ (1994) Effects of sainfoin (*Onobrychis vicifolia Scop*) condensed tannins on growth and proteolysis by four strains of ruminal bacteria. *Applied and Environmental Microbiology* **60**, 1374–1378.
- Kenward MG (1987) A method for comparing profiles of repeated measurements. *Applied Statistics* **36**, 296–308.
- Komolong MK, Barber DG & McNeill DM (2001) Post-ruminal protein supply and N retention of weaner sheep fed on a basal diet of lucern hay (*Medicago sativa*) with increasing levels of quebracho tannins. *Animal Feed Science and Technology* **92**, 59–72.
- Kyriazakis I & Emmans GC (1995) The voluntary feed intake of pigs given feeds based on wheat bran, dried citrus pulp and grass meal, in relation to measurements of feed bulk. *British Journal of Nutrition* **73**, 191–207.
- Kyriazakis I, Oldham JD, Coop RL & Jackson F (1994) The effect

of subclinical intestinal nematode infection on the diet selection of growing sheep. *British Journal of Nutrition* **72**, 665–677.

- Larrauri JA, Ruperez P & SauraCalixto F (1997) Effect of drying temperature on the stability of polyphenols and antioxidant activity of red grape pomace peels. *Journal of Agriculture and Food Chemistry* 45, 1390–1393.
- Lawes Agricultural Trust (1993) Genstat 5, Release 3.2, Reference manual, Oxford: Clarendon Press.
- McAllister TA, Bae HD, Jones GA & Cheng KJ (1994) Microbial attachment and feed digestion in the rumen. *Journal of Animal Science* **72**, 3004–3018.
- McArthur C, Hagerman AE & Robbins CT (1991) Physiological strategies of mammalian herbivores against plant defences. In *Plant Defences against Mammalian Herbivory*, pp. 103–114 [RT Palo and CT Robbins, editors]. London: CRC Press.
- Mangan JL (1988) Nutritional effects of tannins in animal feeds. *Nutrition Research Reviews* **1**, 209–231.
- Matthews BE (1998) Nutrient requirements. In *An Introduction to Parasitology*, pp. 117–120 [BE Matthews, editor]. Cambridge: Cambridge University Press.
- Molan A, Hoskin SO, Barry TN & McNabb WC (2000) The effect of condensed tannins extracted from four forages on deer lungworm and gastrointestinal nematode larval viability. *Veterinary Record* **147**, 44–48.
- Niezen JH, Charleston WAG, Hodgson J, McKay AD & Leathwick DM (1996) Controlling internal parasites in grazing ruminants without recourse to anthelmintics: approaches, experiences, prospects. *International Journal for Parasitology* 26, 983–992.
- Niezen JH, Robertson HA, Waghorn GC & Charleston WAG (1998) Production, faecal egg counts and worm burdens of ewe lambs which grazed six contrasting forages. *Veterinary Parasitology* **80**, 15–27.
- Thonney M, Palhof B, DeCarlo M, Ross D, Firth N, Quaas R, Perosio D, Duhaime D, Rollins S & Nour A (1985) Sources of variation of dry matter digestibility measured by the acid insoluble ash marker. *Journal of Dairy Science* **68**, 661–668.
- Titus CH, Provenza F, Perevolotsky A & Silanikove N (2000) Preferences for foods varying in macronutrients and tannins by lambs supplemented with polyethylene glycol. *Journal of Animal Science* **78**, 1443–1449.
- Van Houtert MFJ, Barger IA, Steel JW, Windon RG & Emery DL (1995) Effects of dietary protein intake on responses of young sheep to infection with *Trichostrongylus colubriformis*. *Veterinary Parasitology* **56**, 163–180.
- Wang Y, Douglas GB, Waghorn GC, Barry TN, Foote AG & Purchas RW (1996) Effect of condensed tannins upon the performance of lambs grazing *Lotus corniculatus* and lucerne (*Medicago sativa*). Journal of Agricultural Science 126, 87–98.