The Peak/Dip Picture of the Cosmic Web

Graziano Rossi

Department of Astronomy and Space Science, Sejong University, Seoul, 143-747, Korea email: graziano@sejong.ac.kr

Abstract. The initial shear field plays a central role in the formation of large-scale structures, and in shaping the geometry, morphology, and topology of the cosmic web. We discuss a recent theoretical framework for the shear tensor, termed the 'peak/dip picture', which accounts for the fact that halos/voids may form from local extrema of the density field – rather than from random spatial positions; the standard Doroshkevich's formalism is generalized, to include correlations between the density Hessian and shear field at special points in space around which halos/voids may form. We then present the 'peak/dip excursion-set-based' algorithm, along with its most recent applications – merging peaks theory with the standard excursion set approach.

Keywords. Methods: analytical, statistical, numerical; cosmology: theory, large-scale structure of universe.

1. The Cosmic Web: Geometry, Morphology, Topology

The 'cosmic web', a complex large-scale spatial organization of matter, is the result of the anisotropic nature of gravitational collapse (Zel'Dovich 1970; Peebles 1980; Bardeen et al. 1986; Bond et al. 1991). Figure 1 exemplifies this intricate pattern of filaments, halos, voids and sheets, in its gaseous component at z=3 (top left panel) – when structures are still forming – and at the present epoch (z=0; top right panel), when the geometry, morphology, and topology of the web are well-delineated; these snapshots are extracted from a $25h^{-1}$ Mpc box-size low-resolution hydrodynamical simulation, assuming a Planck (2013) reference cosmology (Borde et al. 2014; Rossi et al. 2014). In the same figure, the bottom panels show the corresponding distribution of the internal energy at the two different redshifts considered. The cosmic web has been confirmed by several observations, in particular using data from the 2dF Galaxy Redshift Survey (Colless et al. 2003) and the Sloan Digital Sky Survey (York et al. 2000), and most recently by a spectacular three-dimensional detection of a cosmic web filament in Lyman- α emission at $z \simeq 2.3$, discovered during a search for cosmic gas fluorescently illuminated by background bright quasars (Cantalupo et al. 2014). Along with observational efforts, numerical studies are essential and unavoidable in order to understand all the complicated physical phenomena involved in the nonlinear formation of structures, requiring larger simulated volumes and yet accuracy in resolution – e.g., see Cautun et al. (2014) and Hidding et al. (2014) for recent developments. Some analytic work is also helpful in guiding and interpreting results from numerical studies. To this end, we discuss here a theoretical framework which patches together several ingredients: the fact that dark matter halos and voids are clearly not spherical in shape, but at the very least triaxial; the observation, supported by simulation results, that halos and voids tend to form in or around local maxima/minima of the density field – rather than at random spatial locations; the indication that an 'embryonic cosmic web' is already present in the primordial density field (Bond et al. 1991); the evidence that there is a good correspondence between peaks/dips in the initial conditions and halos/voids at later times; the crucial role of the tidal field in shaping the cosmic web, and the effects of its correlation with the density Hessian; and the fact that

58 G. Rossi

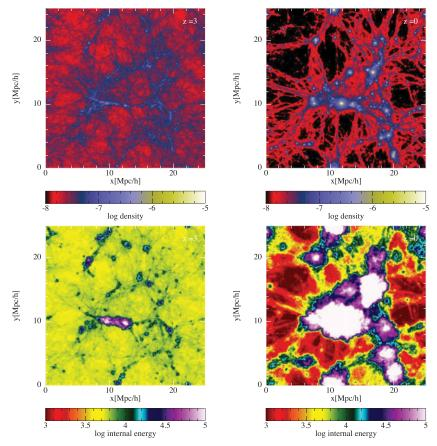


Figure 1. Snapshots of the gaseous component of the cosmic web, from a cosmological hydrodynamical simulation with $25h^{-1}{\rm Mpc}$ box-size and resolution $N_{\rm p}=192^3$ particles/type, assuming a reference Planck (2013) cosmology. Top panels are full projections of the density field in the x and y directions, at redshifts z=3 (left) and z=0 (right). Bottom panels show the corresponding internal energy distributions, reflecting the temperature of the gas.

the standard excursion set theory, which determines the initial conditions and is based on the statistics of Gaussian fields, only considers random spatial positions. The aim is to provide a more realistic theoretical language for describing the morphology of the cosmic web, in closer support of numerical studies. We briefly elaborate on these points in the next sections, while details can be found in Rossi *et al.* (2011) and in Rossi (2012, 2013).

2. Initial Shear Field and Dynamical Evolution

The initial shear field – rather than the density Hessian – is a major player in shaping the geometrical structure of the cosmic web, and originates the characteristic observed pattern of filaments, halos, voids and sheets. The morphology of halos and voids departs from sphericity, as the statistics of Gaussian fields imply that spherically symmetric initial configurations should be a set of measure zero (Doroshkevich 1970); the observed triaxiality has several important implications in determining the assembly histories, kinematics, clustering and fundamental structural properties of halos and voids. Rossi *et al.* (2011) describe a simple dynamical model able to link the final shapes of virialized halos to their initial shapes, by combining the physics of the ellipsoidal collapse with the excursion set

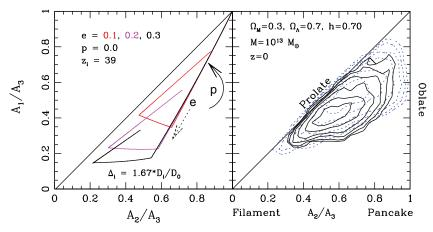


Figure 2. A simple model for describing the shapes of dark matter halos (Rossi *et al.* 2011), based on the combination of excursion set theory and ellipsoidal collapse. The left panel shows the evolution of halos in the 'axis ratio plane', as a function of their ellipticity e and prolateness p, when p=0 and e=0.1,0.2,0.3, respectively. The right panel compares the final axial ratio distributions predicted from the model (black solid lines) with corresponding results from numerical simulations (blue dashed lines), for 10,000 halos of mass $M=10^{13} M_{\odot}$.

theory. An illustration is provided in Figure 2: in a useful planar representation of halo axial ratios, the left panel shows the effect of the initial values of ellipticity and prolateness (e,p) – which parametrize the surrounding shear field – in determining the future evolution of an object of given mass, for three representative values of e when p=0; the right panel compares the distribution of final axial ratios in the model (solid black lines) with results from numerical simulations (dashed blue lines), when 10,000 halos of mass $M=10^{13}M_{\odot}$ are considered – in a flat cosmology with $\Omega_{\rm M}=0.3$ and h=0.7.

3. The Peak/Dip Formalism: Theory and Applications

Although idealized, the previous model provides some useful insights into the nonlinear collapse of structures, and in particular it highlights the fact that a collapsing patch will eventually become a filament, pancake, or halo depending on its initial shape and overdensity. Hence, the eigenvalues of the initial shear field are a key ingredient in determining the final destiny of an object, and more generally in shaping the morphology of the cosmic web. In 1970, Doroshkevich derived the joint 'unconditional' probability distribution of an ordered set of tidal field eigenvalues corresponding to a Gaussian potential. Recently, akin in philosophy to that of van de Weygaert & Bertschinger (1996), Rossi (2012) provided a set of analytic expressions which extend the work of Doroshkevich (1970) and Bardeen et al. (1986), to incorporate the density peak/dip constraint into the statistical description of the initial shear field. In this generalized formalism, termed the 'peak/dip picture of the cosmic web', the probability of observing a tidal field **T** for the gravitational potential, given a curvature **H** for the density field and a correlation strength γ is given by (Rossi 2012):

$$p(\mathbf{T}|\mathbf{H},\gamma) = \frac{15^3}{16\sqrt{5}\pi^3} \frac{1}{\sigma_{\rm T}^6 (1-\gamma^2)^3} \exp\left[-\frac{3}{2\sigma_{\rm T}^2 (1-\gamma^2)} (2K_1^2 - 5K_2)\right].$$
(3.1)

The previous equation has lead to the 'peak/dip excursion-set-based' algorithm, able to sample the constrained eigenvalues of the initial shear field associated with Gaussian statistics at positions which correspond to peaks or dips of the correlated density field

60 G. Rossi

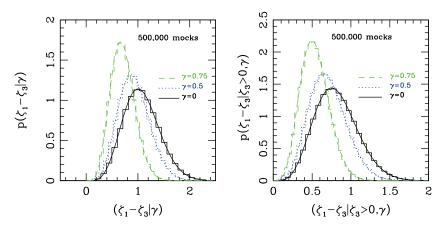


Figure 3. Conditional distributions of eigenvalues in the 'peak/dip picture', relevant for the conditional shape distributions (Rossi 2012, 2013), for different values of the correlation parameter γ – as specified in the panels. Theoretical predictions are confronted with results from 500,000 mock simulations (histograms), obtained with the 'peak-dip excursion-set-based algorithm'.

(Rossi 2013); the algorithm can be readily inserted into the excursion set framework (Peacock & Heavens 1990; Bond et al. 1991; Lacey & Cole 1993) to account for a subset of spatial points from where halos/voids may form – hence merging the peaks theory description with the excursion set approach. Along these lines, it is possible to extend the standard distributions of shape parameters (i.e. ellipticity and prolateness) in the presence of the density peak/dip constraint (Rossi 2013, and Figure 3), which generalize some previous literature work and combine the formalism of Bardeen et al. (1986) – based on the density field – with that of Bond & Myers (1996) – based on the shear field.

Acknowledgments

This work and the participation to the IAU Symposium 308 'The Zeldovich Universe: Genesis and Growth of the Cosmic Web' (June 2014) in Tallinn, Estonia, were supported by the faculty research fund of Sejong University in 2014. G.R. is also supported by the National Research Foundation of Korea (SGER Grant 2014055950). It is a pleasure to thank Sergei Shandarin and Rien van de Weygaert for the superb organization, along with the scientific and local organizing committees and the secretariat.

References

Bardeen, J. M., Bond, J. R., Kaiser, N., & Szalay, A. S. 1986, ApJ, 304, 15

Bond, J. R. & Myers, S. T. 1996, ApJS, 103, 1

Bond, J. R., Cole, S., Efstathiou, G., & Kaiser, N. 1991, ApJ, 379, 440

Cautun, M., van de Weygaert, R., Jones, B. J. T., & Frenk, C. S. 2014, MNRAS, 441, 2923

Doroshkevich, A. G. 1970, Astrofizika, 6, 581

Hidding, J., Shandarin, §. F., & van de Weygaert, R. 2014, MNRAS, 437, 3442

Peebles, P. J. E. 1980, Princeton University Press, 1980. 435 p.

Rossi, G., Palanque-Delabrouille, N., Borde, A., et al. 2014, A&A, 567, A79

Rossi, G. 2013, MNRAS, 430,1486

Rossi, G. 2012, MNRAS, 421, 296

Rossi, G., Sheth, R. K., & Tormen, G. 2011, MNRAS, 416, 248

van de Weygaert, R. & Bertschinger, E. 1996, MNRAS, 281, 84

Zel'Dovich, Y. B. 1970, A&A, 5, 84