Rossby numbers of fully convective and partially convective stars

Natália R. Landin¹ and Luiz T. S. Mendes²

¹Campus UFV Florestal - Universidade Federal de Viçosa, CEP 35690-000, Florestal-M.G., Brazil email: nlandin@ufv.br ²Dept. de Engenharia Eletrônica, Universidade Federal de Minas Gerais, CEP 31270-901, Belo Horizonte-M.G., Brazil email: luiztm@cpdee.ufmg.br

Abstract. In this work, we investigate the stellar magnetic activity in the theoretical point of view, through the use of stellar structure and evolution models. We present theoretical values of convective turnover times and Rossby numbers for low-mass stars, calculated with the ATON stellar structure and evolution code. We concentrate our analysis on fully convective and partially convective stars motivated by recent observations of X-ray emission of slowly rotating fully convective stars, which suggest that the presence of a tachocline is not a central key for magnetic fields generation. We investigate the behavior of the convective turnover time evolution, as well as its radial profile inside the star. A discussion about the location where the convective turnover time is calculated in the stellar interior is also addressed. Our theoretical results are compared to observational data from low-mass stars.

Keywords. stars: rotation, convection, stars: activity, stars: magnetic fields.

1. Introduction

Stars of different spectral types and ages host large-scale magnetic fields, as evidenced by observable phenomena like star spots, flares, chromospheric and coronal emissions, all of which express in some way stellar magnetic activity. Activity in late-type stars is well correlated with rotation, but the activity-rotation correlation is usually better described in terms of the Rossby number R_o , defined as the ratio of the rotational period P_{rot} to the convective turnover time τ_c $(R_o = P_{rot}/\tau_c)$. Though τ_c can only be assessed theoretically, by using stellar models $(\tau_c = \alpha H_p / v_c)$, where α is the Mixing Length of Theory's parameter, H_p is the pressure scale height and v_c is the convective velocity), it has been customary in the literature to use its empirical value, obtained as a function of the B-V color index (Noyes *et al.* 1984). Recent observations by Wrigth & Drake, 2016 of X-ray emission of slowly rotating fully convective stars indicate that partially and fully convective stars follow the same rotation-activity relationship and they operate very similar rotation-dependent dynamos. This implies that the presence of a tachoclina is not a central key for magnetic fields generation. In order to contribute to the understanding of the dynamo mechanism existing in fully and partially convective stars, we present theoretical values of τ_c and Ro for different stellar masses and ages calculated with the ATON stellar evolution code.

For a given stellar mass and age, the convective turnover time changes significantly depending on the location inside the star in which it is calculated. The location more commonly used in the literature is one half mixing length above the base of the convective zone, but this standard location seems to be not suitable for young very low mass stars. We, then, evaluate τ_c throughout the whole star at different evolutionary stages, in order

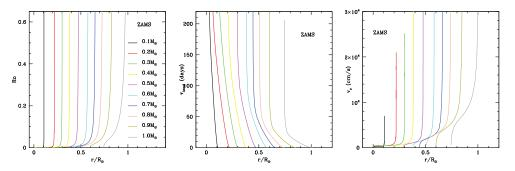


Figure 1. Profiles of Ro (left), τ_c (middle) and v_c (right) for each stellar mass at the ZAMS.

to try to set this location in a alternative way. The convective turnover time profile is also investigated and our values are compared with those available in the literature. Finally, observational data from low-mass stars are used in order to test our theoretical results.

2. Models

In the version of ATON code we use in this work, convection is treated according to the Mixing Length of Theory (with $\alpha = 2$, the parameter that represents the convection efficiency) and non-grey surface boundary conditions is used. Rotating models were generated by assuming differential rotation (Mendes *et al.* 1999). The initial angular momentum of each model is obtained according to the Kawaler, 1987 relation

$$J_{\rm kaw} = 1.566 \times 10^{50} \left(\frac{M}{M_{\odot}}\right)^{0.985}$$
 cgs. (2.1)

The evolutionary tracks were computed in the mass range of 0.1-1.0 M_{\odot} . We adopted the solar chemical composition with X = 0.7155 and Z = 0.0142. More details about the physics of the models can be found in Landin *et al.* 2006.

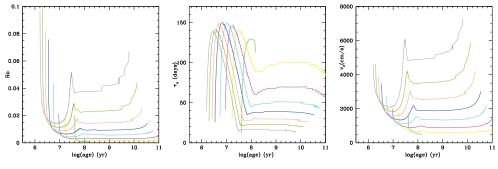
3. Results and Discussions

First, we analyze how Rossby numbers vary inside the stars for all models at the ZAMS. From the left panel of Fig. 1, we can see that the Rossby number profiles are very steep, mainly for lower mass stars. This behavior depends on the convective turnover time profiles in the stellar interiors at the ZAMS (middle panel of Fig. 1), which in their turn, depend on convective velocities shown in the right panel of Fig. 1. Masses increase from left $(0.1M_{\odot})$ to right $(1.0 M_{\odot})$. In the left panel of Fig. 3, is the opposite.

Now, we analyze how Ro and τ_c vary as stars age. Plots of Ro, τ_c and v_c versus age, calculated at the standard location, are shown in Fig. 2[†]. For main sequence and pre-main sequence models with $M < 0.4 M_{\odot}$, the mixing length is so large that the place where τ_c should be calculated is larger than the stellar radius. In these cases, τ_c , v_c and Ro values are not calculated. Our results are in agreement with those by Kim & Demarque, 1996.

Our calculations indicate that the usual location used to determine Ro is not suitable for young fully convective stars. We, then, have taken our τ_c values, computed at the standard location for ZAMS models with $M \ge 0.4 M_{\odot}$, and have evaluated them in terms of the stellar radius and the local H_p . After that, we have made a linear extrapolation

[†] Masses increase from bottom to top (left and right panel of Fig. 2 and middle and right panel of Fig. 3). In the middle panel of Fig. 2, is the opposite. Color figures in the online version.





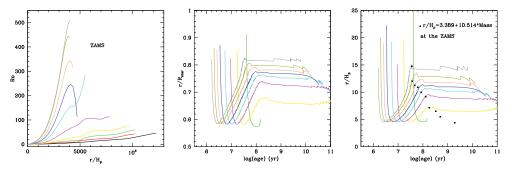


Figure 3. Ro profiles for all models at the ZAMS (left). Location, in terms of the stellar radius (middle) and H_p (right), where the Ro is calculated as a function of mass and age.

of these τ_c values for lower mass stars and have found a suitable location to calculate τ_c as a function of mass (see the right panel of Fig. 3). In this way, we keep the equivalence between the standard location and the location derived in this work.

In the left panel of Fig. 3, we show Rossby number profiles at the ZAMS. According to Fig. 3 (middle), this derived location should be among 0.6 and $0.9R_{\odot}$. Points in the right panel of Fig. 3 show where Ro is calculated in terms of H_p , at the ZAMS, for $M \ge 0.4M_{\odot}$ (standard location) and for $M < 0.4M_{\odot}$ (extrapolation). As τ_c do not vary significantly during the main sequence (see middle panel of Fig. 2), we can use our new location to determine τ_c values for fully convective stars in this phase of evolution. By using τ_c values of stars with $M < 0.4M_{\odot}$ at these derived locations, we are able to reproduce the trend that fully convective stars follow in Wrigth & Drake, 2016.

Acknowledgments

The authors thank D'Antona & Mazzitelli for allowing them to use their ATON code. IAU 328 organizing committee is also acknowledged.

References

Kawaler, S. D. 1987, PASP, 99, 1322

Kim, Y. C. & Demarque, P. S. 1996, ApJ, 457, 340

Landin N. R., Ventura, P. & D'Antona, F., Mendes L. T. S., & Vaz L. P. R.. 2006, A&A, 456, 269

Mendes, L. T. S., D'Antona, F., & Mazzitelli, I. 1999, A&A, 341, 174

Noyes, R. W., Hartmann, S.,
W., Baliunas, S., Duncan, D. K., & Vaughan, A. 1984, ApJ, 279,
 763

Wright, N. J. & Drake, J. J. 2016, Nature, 535, 526