

cambridge.org/par

Research Article

Cite this article: Godinho L, van Lieshout E, Griffiths S, Kwak ML (2024). Ecology and phenology of the bat tick Argas (Carios) dewae (Acari: Argasidae). Parasitology 151, 1035–1044. https://doi.org/10.1017/S0031182024000817

Received: 18 January 2024 Revised: 12 July 2024 Accepted: 5 August 2024

First published online: 11 November 2024

Keywords:

Argas; Australia; chiroptera; microbat; parasite; tick: urban

Corresponding author:

Lisa Godinho; Email: lisa.godinho@unimelb.edu.au; Mackenzie L. Kwak; Email: mackenziekwak@gmail.com

© The Author(s), 2024. Published by Cambridge University Press. This is an Open Access article, distributed under the terms of the Creative Commons Attribution licence (http://creativecommons.org/licenses/by/4.0/), which permits unrestricted re-use, distribution and reproduction, provided the original article is properly cited.



Ecology and phenology of the bat tick *Argas* (*Carios*) *dewae* (Acari: Argasidae)

Lisa Godinho¹ , Emile van Lieshout¹, Stephen Griffiths² and Mackenzie L. Kwak³

¹School of Biosciences, Faculty of Science, The University of Melbourne, Melbourne, Victoria, Australia; ²School of Agriculture, Biomedicine and Environment, La Trobe University, Melbourne, Victoria, Australia and ³Department of Disease Control, Faculty of Veterinary Medicine, Hokkaido University, Sapporo, Hokkaido, Japan

Abstract

Although 12 soft tick species (Argasidae) are native to Australia, the ecology of most is poorly known. Argas dewae parasitizes several insectivorous bat species and has been recorded on humans. Therefore, understanding its ecology is crucial for wildlife health management and public health preparedness. To address this knowledge gap, A. dewae populations were monitored from 2 bat hosts (Chalinolobus gouldii and Austronomus australis) using bat boxes at 3 sites in Victoria, Australia, for 28 months (July 2005-December 2007). A phenological profile undertaken for A. dewae revealed that tick load on bat hosts increased throughout winter and peaked in the first month of spring, before collapsing and remaining low throughout the drier late spring and summer periods. There was also further investigation of the relationship between 2 response variables (tick infestation risk and tick load) and a range of explanatory variables (body condition index, sex, age class, bioseason, site, bat density per nest box). In C. gouldii, site was the only significant predictor of A. dewae infestation risk, while load was correlated with several variables including age class, sex, bioseason, roost density and body condition index. This paper also reports the first records of A. dewae from 6 bat species in 3 bat families (Miniopteridae: Miniopterus australis; Molossidae: A. australis; Vespertilionidae: Chalinolobus morio, Myotis Macropus, Vespadelus darlingtonia, Vespadelus regulus) and a second record of A. dewae from a human. The first distribution records are presented for A. dewae in South Australia, the Australian Capital Territory and Queensland.

Introduction

Through their intimate association with hosts, parasites are not only important mediators of natural and sexual selection (Clayton *et al.*, 1999; Dougherty *et al.*, 2023), but also play important roles in shaping community composition and ecosystem ecology (Hudson *et al.*, 2006). Despite arguably representing the most common metazoan lifestyle (Poulin and Morand, 2000), parasites remain one of the most neglected objects of study (Carlson *et al.*, 2020), likely due to their size and cryptic habits. As a consequence, relatively little remains known about their distribution and ecology. Yet, such insights may be crucial to a full understanding of the impacts of current anthropogenic environmental change, both on vulnerable host species and ecosystems.

Ticks are specialized ectoparasites that can impose a range of direct costs to reproductive success and survival of their hosts. Tick infestation is often closely associated with reduced host body condition index (BCI) in wild populations (Kwak *et al.*, 2023). This relationship may be causal: experimental manipulation under field conditions showed that infestation with tick *Argas cooleyi* could result in up to 65% nestling mortality through anaemia, reductions in body mass and early fledging (Chapman and George, 1991). Indeed, meta-analysis of manipulative studies has shown clear fitness impacts at the population level (Watson, 2013). Other direct fitness costs include paralysis due to toxins (Pienaar *et al.*, 2018), damage to the skin, feathers or fur (McLaughlin and Addison, 1986; Buczek *et al.*, 2020) and expenditure on host defence such as grooming (Lehmann, 1993). The prevalence and intensity of infestation is often not homogenous: ticks' host preferences may be influenced by factors such as host sex (Kwak *et al.*, 2023), age (Jones *et al.*, 2015) and reproductive state (Pollock *et al.*, 2012; Sándor *et al.*, 2019). The optimal level of virulence – the extent to which host fitness is reduced by a parasite – may be relatively high for nest- and roost-inhabiting ticks given their reduced dependence on individual hosts (Lehmann, 1993; but see Watson, 2013).

Ticks can also impose indirect costs as vectors of tick-borne viruses, bacteria and protozoa affecting both humans and wildlife, some of which can be deadly to their hosts (Evans et al., 2009; Baneth, 2014; Brackney and Armstrong, 2016; Sarwar, 2017). Numerous pathogenic microbial genera have also been identified in recent years in Australian ticks, including the globally important genus Borrelia (i.e. 'Candidatus Borrelia tachyglossi') (Egan et al., 2020). New Australian tick species continue to be discovered too (e.g. Ixodes woyliei, I. healthi and I. laridis) (Ash et al., 2017; Heath and Palma, 2017; Kwak et al., 2018a, 2018b). The One Health risks posed by ticks to wildlife and humans are also increasing as novel tick-borne pathogens emerge and geographic range shifts occur in some tick species (Paules et al.,

2018). Such range shifts can be driven by a variety of ecological factors including habitat changes, host availability and climate (Alkishe *et al.*, 2017; Borşan *et al.*, 2020). Pathogen spillover between host species is also largely driven by ecological factors (Ostfeld *et al.*, 2018). Therefore, studying the relationship between ticks and ecological factors is key to understanding spillover risk between bat species and from ticks to humans.

Two Australian argasids, Ornithodoros capensis and O. gurneyi, have been recorded parasitizing a wide range of wildlife species and have been reported to cause disease in humans (Kwak, 2018). Ornithodoros capensis bites have been associated with blistering and lesions (Humphery-Smith et al., 1991). Though little is known about the ecology of the bat tick Argas dewae, it has previously been collected from a human (Kaiser and Hoogstraal, 1974). Recently, Rickettsia japonica [which is known to cause disease in humans (Mahara, 1997)] was also identified within A. dewae (Izzard et al., 2018). This suggests that R. japonica may act as a pathogen within bat communities, particularly if it moves into naïve populations via ticks. It also suggests that R. japonica could impact public health in the future if spillover from bats to humans occurred via A. dewae as many Australian insectivorous bats roost within man-made structures such as houses (Sanderson et al., 2006). However, foundational information about A. dewae, such as phenological profiles and host specificity, is needed to construct ecological baselines for bat ticks. Without such data, it is impossible to detect changes in the distribution and phenology of bat ticks, or to understand the ecological drivers which underpin disease risk in bats and humans. Hence, this paper presents key ecological data for A. dewae which includes one of the locations [Organ Pipes National Park (OPNP)] at which Izzard et al. (2018) identified this species as carrying R. japonica.

To elucidate the ecology of *A. dewae*, populations from 2 bat hosts (Gould's wattled bat *Chalinolobus gouldii* and white-striped free-tailed bat *Austronomus australis*) were surveyed. Data were collected from bats roosting in bat boxes at 3 sites across Melbourne, south-eastern Australia, for 28 months (July 2005–December 2007). Both hosts are tree-roosting insectivorous bat species that are common across south-eastern Australia (Churchill, 2008), including in urban areas (Griffiths *et al.*, 2020). This study investigated phenological trends to assess the impact of traits of the 2 bat hosts on tick infestation rate and load. In addition, new host records for *A. dewae*, along with new distribution records, are reported.

Materials and methods

Study sites

Ticks found on C. gouldii and A. australis were studied at 3 sites across Greater Melbourne, Victoria, Australia. Gresswell Nature Conservation Reserve (Gresswell NCR), located ~13 km north east of the Melbourne CBD (-37.711461, 145.071491), is a 52 ha river red gum (Eucalyptus camaldulensis) grassy woodland. The site is degraded as a result of the surrounding urbanization and has a limited number of large, hollow-bearing trees (Godinho et al., 2020). To compensate for the limited number of tree hollows, nest boxes were installed in 1998 by members of the La Trobe University Wildlife Sanctuary (Griffiths et al., 2017); 26 of these boxes are of a bat-specific design (Evans and Lumsden, 2011; Godinho et al., 2015), and since 2005 have been monitored intermittently as part of larger, ongoing study (Griffiths et al., 2020). OPNP, located ~20 km north-west of the centre of Melbourne (-37.669666, 144.770127), is an 85 ha site that was predominately cleared farmland until preserved as a park in 1972, and then revegetated (Edwards, 1974). The majority

of trees are <45 years old and lack tree hollows (Bender, 2011). The vegetation is mainly river red gum, with scattered manna gum (Eucalyptus viminalis) and an understory of Acacia spp. and grasses (Irvine and Bender, 1997). Thirty-seven bat boxes were installed by The Friends of OPNP community group within the riparian zone of Jacksons Creek at OPNP, commencing in 1992, and have since been monitored regularly as part of a larger study (Griffiths et al., 2019). Wilson Reserve, located ~9 km east of the centre of Melbourne (-37.779129, 145.046579), is a 35 ha reserve bordered by a golf course, sporting fields and residential housing. Like the other sites, it is dominated by river red gum, with a shrubby understory including Acacia spp. Revegetation of this site began in the 1970s, and the Eucalyptus trees that were planted have not yet formed hollows. There are, however, several remnant hollow-bearing trees present in the riparian zone (Griffiths et al., 2017). Twenty bat boxes were installed by The Friends of Wilson Reserve community group, commencing in 2000, and since 2005 have been monitored regularly as part of a larger study (Godinho et al., 2020).

At all 3 sites, any bats occupying the bat boxes were examined on a monthly basis for the presence and abundance of ectoparasites. Monitoring began in winter and spring 2005 at OPNP and Gresswell NCR, respectively, and in spring 2006 at Wilson Reserve. Monitoring ceased at all sites by December 2007. A total of 2148 Gould's wattled bats and 226 white-striped free-tailed bats were sampled for ectoparasites during this period, which included recaptures of marked individuals [Gould's wattled bats – bat bands or Passive Implantable Transponder (PIT) tags (microchips), white-striped free-tailed bats – PIT tags]. Two other bat species were recorded occupying bat boxes, chocolate wattled bat (*Chalinolobus morio*) and large forest bat (*Vespadelus darlingtoni*), however they were not included in this study.

Identification

During each bat box survey, the number of parasites on each bat host (i.e. the parasite load) captured in a bat box was recorded. Tick prevalence (the proportion of the bat host population carrying the parasite; Bush *et al.*, 1997) was calculated. A sample of ticks were removed from bat hosts using tweezers and fixed in 70% ethanol. Species identification was done using a Leica M205C stereomicroscope and morphological characters based on descriptions by Kaiser and Hoogstraal (1974) and Kohls and Hoogstraal (1962). For all bats captured, the individual's sex, age, forearm length and weight was recorded.

Data analysis

Data were analysed using R version 4.2.1 (R Core Team, 2022). Distributions of macroparasites across hosts follow a count distribution but often are overdispersed due to zero inflation: the majority of parasites are shared amongst a small number of hosts (e.g. Luguterah and Lawer, 2015). Consequently, the data were examined using zero-inflated negative binomial mixture models (ZINB) using the package 'pscl' (Zeileis et al., 2008). The advantage of these models is that they separately model the processes that lead to excess zeroes, resulting improved inference about the ecological factors that drive individual parasite burdens (i.e. abundance; Rhodes, 2015). The numbers of A. dewae ticks found on Gould's wattled bats across the 3 sites were examined. At 2 of the 3 sites (Gresswell National Conservation Reserves and OPNP), bats sampled were individually tagged (with bat bands or microchips) to determine the extent to which individual identity affected parasite burden (see Results section). At Wilson

Reserve, individuals were not tagged, so each capture had to be treated as independent.

To assess the influence of repeated measures on re-captured individuals, the correlation of parasite load within individuals across time was measured using an intraclass correlation coefficient (icc) using the package 'irr'. This value varies from 0 to 1, with 0 indicating larger variation within individuals and lower variation between individuals. A jackknifing approach was used to repeatedly (n=1000) select several observations at random from the individuals with at least that number of captures, which allowed us to examine the mean correlation coefficient with more confidence. This indicated that individual identity was a poor predictor of tick load (see Results section). Consequently, repeated capture data were treated as independent observations in subsequent modelling, obviating the need for mixed-effects models using bat identity as a random factor.

The variables included in our ZINB model were site (Gresswell NCR, OPNP and Wilson Reserve), bioseason [the 'warm season foraging period' (WSFP, October-April), during which C. gouldii spend most of their time foraging and are rarely in torpor; the 'torpor period' (TP, May-August), during which most bats go into torpor and are rarely active; and the 'post-torpor emergence period' (PTEP, September), during which bats emerge from their winter torpor and disperse to a range of other roost sites], age (adult or juvenile) and sex of the bats (male or female). Adults were distinguished from juveniles (young of the year) by fusion of the metacarpal-phalangeal joints (Racey, 1974). An interaction between sex and bioseason was also included as significant behavioural differences are likely during different phases of the year, although the interaction was dropped for the logistic component of the model due to lack of significance. Additionally, BCI (using residuals of a least-squares regression of body mass and forearm length based on Schulte-Hostedde et al., 2005), and mean monthly maximum temperature were included as covariates. Temperature data represent mean monthly maximum temperatures from the nearest weather station to each site [OPNP: 086282 Melbourne Airport; Gresswell: 086351 Bundoora (Latrobe University); Wilson: 086068 Viewbank]. Post-hoc testing was conducted using the package 'emmeans'. Male reproductive states were determined by examining the scrotal region for the presence of visible testes (Churchill, 2008). Female reproductive states were determined by examining the nipple for evidence of current or past lactation and gently palpating the abdomen for unborn young (Churchill, 2008). Eight categories, 4 in each sex, were recognized [females LA - lactating, PL - post-lactating, PP - pre-parous or pre-breeding, PX - pregnant; males TA - testes abdominal, TP - testes partially descended, TD - testes fully descended, TR - testes regressed (Churchill, 2008)], but this variable could not be included in the overall model given skew in numbers and confounding over seasons.

Museum specimens

To assess the host range and distribution of *A. dewae*, one of the authors (M. L. K.) visited the Australian National Insect Collection (ANIC) and examined *A. dewae* specimens held there. New host and distribution records were recorded and are reported in the Results section of this paper.

Nomenclature

Within this study, we elect to use the classification system and nomenclature for the Argasidae referred to as 'The American school' (*senu* Mans *et al.*, 2021). Although alternative classification systems have been proposed, we avoid the use of these, as the overall correct classification of the Argasidae remains very

unclear and many of these newer systems only serve to complicate and confuse, given that few are based on robust datasets. The most recent of these is by Mans et al. (2021) which is based on an extremely small number of loci (mitochondrial genomes and 2 nuclear markers), which do not always provide reliable estimates in deeply diverged ancient clades, like the Argasidae. In comparison, robust phylogenies such as that by Misof et al. (2014) for the insects, which utilized 1478 protein-coding genes, provide far more reliable estimates. The study by Mans et al. (2021) also included <25% of species in the family Argasidae, and did not adequately correct for the problem of long-branch attraction which is sometimes responsible for erroneous interpretations in phylogenomic trees. Undoubtedly, the nomenclature and classification of the Argasidae will change in coming decades as multiple instances of paraphyly are detected within 'The American school' system. However, when the Argasidae are correctly reclassified based on robust phylogenomics utilizing hundreds of genes with good levels of sampling (e.g. 75% of species), we may then adopt such a system. At the present time, studies like that of Mans et al. (2021) provide very weak support for major changes to the classification of the Argasidae and as such we choose not to accept this until stronger evidence is provided in support of this system. In this study, we elect to refer to the taxon under examination as A. dewae rather than Carios dewae.

Results

Phenology and ecology

Argas dewae (Fig. 1) load varied markedly throughout the year, with an increase through autumn and winter and a peak in early spring (September), followed by a rapid decline through late spring and into summer. Although adult *A. dewae* were observed in the bat boxes, it was only larvae and/or nymph stage ticks that were observed attached to hosts and are thereby represented in the data presented. Overall infestation rate was 10.7% in *C. gouldii* and 7.9% in *A. australis* (Table 1).

In total, 2417 observations of the parasite load of *C. gouldii* (Fig. 2) were made; some 11% were juvenile (Table 2). Male and female reproductive states varied strongly across the bioseasons. Bat recapture rates were affected by site: at Gresswell, 146/352 (41.5%) were recaptured, whereas at OPNP only 109/645




Figure 1. Dew's Australian bat argasid (*Argas dewae*).

Table 1. Tick prevalence and load on sampled Chalinolobus gouldii and Austronomus australis

	Individuals sampled	Tick prevalence %	Tick load ± 95% CI
Chalinolobus gouldii			
All <i>C. gouldii</i>	2417	10.7	4.2 ± 0.80
Adult <i>C. gouldii</i>	2149	11.9	4.2 ± 0.81
Juvenile C. gouldii	268	1.1	1.3 ± 0.65
Female <i>C. gouldii</i>	1642	9.4	4.2 ± 1.11
Male C. gouldii	775	13.3	4.1 ± 1.11
Austronomus australis			
All A. australis	238	7.9	2.1 ± 0.81
Adult A. australis	226	8.4	2.1 ± 0.81
Juvenile A. australis	12	0.0	0.0 ± 0.00
Female A. australis	185	8.1	2.3 ± 0.99
Male A. australis	53	7.5	1.0 ± 0.00



Figure 2. Gould's wattled bat (Chalinolobus gouldii).

(16.9%) were recaptured ($\chi_1^2 = 70.744$, P < 0.001). The mean intraclass correlation coefficient tick load within individuals that had been captured between 2 and 10 times was 3.63%, justifying the use of tick load data from recaptured bats as independent data points.

The tick count data were highly over-dispersed relative to a Poisson distribution (variance exceeded the mean, see Table 3). Indeed, the distribution of numbers of A. dewae counted was highly biased towards zero across all sites (Fig. 3). Our ZINB model explained a moderate amount of the total variation in tick load (Nagelkerke pseudo R^2 : 0.31). The count component of the model indicated that tick abundance was influenced by an interaction of sex and bioseason (Table 4). This interaction was evident in the estimated marginal mean tick loads of the overall model: males and females during the warm season form

1 group with females in the torpor season, with distinctly lower tick loads than females in the post-torpor emergence season, while the remaining groups (males in the torpor and post-torpor emergence season) having tick loads similar to both aforementioned groups (Figs 4 and 5). Additionally, tick load differed between sites: bats from Gresswell had higher tick loads than those from OPNP and Wilson reserve (see Fig. 6). Tick abundances were lower in juveniles and in boxes with greater numbers of bats (see Table 4). In contrast, the sole factor that influenced the probability of zero tick loads was site, with the lowest probability found in Gresswell (see Table 4, Fig. 3). Additionally, greater body condition indices were associated with greater probabilities of zero tick loads (Table 4). Male and female reproductive states varied strongly across the year and were confounded by bioseason, thus making it infeasible to analyse the impact of reproductive variables on tick infestation (Fig. 7).

Host interactions and distribution

Argas dewae has been recorded from 7 different host species in past publications (Table 5). Based on specimens at the ANIC, records are presented from 6 new hosts of A. dewae, namely A. australis, C. morio, large-footed Myotis (Myotis macropus), large forest bat (V. darlingtoni), southern forest bat (Vespadelus regulus) and little bent-wing bat (Miniopterus australis) (Table 6). These new host records also represent the first records of A. dewae from the 2 bat families Molossidae (A. australis) and Miniopteridae (M. australis). Another notable interaction record based on museum specimens was that of A. dewae crawling on a human at Batemans Bay (NSW) on 24 December 1975 (Table 6). In addition, this study includes the first records of A. dewae from the 3 new states/territories: Queensland, Australian Capital Territory, South Australia (Table 7, Fig. 8).

Table 2. Sample sizes of adult and juvenile C. gouldii bats across the 3 bioseasons for the 3 sampled sites

	Torpor period (May–Aug) Post-torpor emergence period (Sep)		emergence period (Sep) Warm season foraging period (Oct-Apr)		period				
Age	Gr	ОР	WR	Gr	OP	WR	Gr	OP	WR
Adult	104	253	65	129	138	51	482	672	255
Juvenile	0	0	0	0	0	0	40	173	55

Gr, Gresswell National Conservation Reserves; OP, Organ Pipes National Park; WR, Wilson Reserve.

Table 3. Descriptive statistics for counts of A. dewae ticks on adult Gould's wattled bat hosts at the 3 sites in Melbourne, Australia

Site	N	Minimum	Maximum	Mean	Variance
Gresswell NRC	715	0	50	1.17	18.5
Organ Pipes NP	1063	0	14	0.127	0.505
Wilson Reserve	371	0	17	0.288	2.03

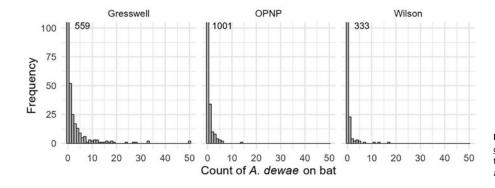


Figure 3. Histograms for counts of *A. dewae* ticks on *C. gouldii* bat across the 3 sites sampled. Note that captures with zero tick counts exceed the *y*-axis range and exact numbers are indicated in the graph.

Table 4. Zero-inflated negative binomial (ZINB) mixture modelling results for *A. dewae* tick load on *C. gouldii*. Bold values indicate statistically significant *p* values.

, ,	J		, ,
Log odds ± s.e.m.	χ²	D.F.	Р
$-0.80 \pm 0.30, -0.62 \pm 0.31$	8.70	2	0.013
$0.46 \pm 0.52, -0.65 \pm 0.69$	28.67	2	5.95 × 10 ⁻⁷
-0.80 ± 0.32	4.76	1	0.029
	8.71	2	0.013
-3.14 ± 0.88	12.87	1	0.0003
0.19 ± 0.33	0.34	1	0.560
0.03 ± 0.07	0.20	1	0.657
-0.04 ± 0.01	8.71	1	0.003
1.50 ± 0.33, 0.92 ± 0.36	13.11	2	0.001
$0.01 \pm 0.49, \ 0.45 \pm 0.70$	0.82	2	0.665
0.09 ± 0.29	0.09	1	0.764
-13.83 ± 835.77	1.49	1	0.222
1.14 ± 0.39	7.55	1	0.006
0.12 ± 0.06	3.014	1	0.083
-0.02 ± 0.02	1.46	1	0.227
	$-0.80 \pm 0.30, -0.62 \pm 0.31$ $0.46 \pm 0.52, -0.65 \pm 0.69$ -0.80 ± 0.32 -3.14 ± 0.88 0.19 ± 0.33 0.03 ± 0.07 -0.04 ± 0.01 $1.50 \pm 0.33, 0.92 \pm 0.36$ $0.01 \pm 0.49, 0.45 \pm 0.70$ 0.09 ± 0.29 -13.83 ± 835.77 1.14 ± 0.39 0.12 ± 0.06	$\begin{array}{cccccccccccccccccccccccccccccccccccc$	$\begin{array}{c ccccccccccccccccccccccccccccccccccc$

Model output is split into abundance and binomial components, which separately describe the influence of predictors on non-zero tick loads and the likelihood of zero tick loads, respectively. Estimates for site and bioseason are relative to reference levels (Gresswell and TP, respectively).

Discussion

Phenology of A. dewae

In our study, the abundance of *A. dewae* was correlated with seasonal activity patterns of its host *C. gouldii*. As bats in this species enter torpor during winter in southern Australia, they become largely inactive and only rewarm during ephemeral mild weather events (Dixon and Huxley, 1989; Churchill, 2008), probably in relation to temporary increases in insect abundance (Turbill, 2006, 2008). Since grooming requires arousal from torpor, the progressive increase in abundance of ticks throughout the cooler autumn and winter months suggests grooming is markedly

reducing during this period. As the main torpor period ends for *C. gouldii* in early spring, the bats tend to form large groups in bat boxes (e.g. up to 58 bats; Godinho *et al.*, 2020). This type of clustering behaviour likely elevates temperatures inside bat boxes containing many bats (Willis and Brigham, 2007). The combination of high host density and higher roost temperatures may facilitate higher tick numbers due to the abundance of food, which facilitates higher metabolic rates (and likely faster growth rates) in the poikilothermic ticks. Following the PTEP, ambient temperatures continued to rise at the onset of the WSFP, and the abundance of ticks markedly declined. This decline may be due to increased grooming activity by the bat

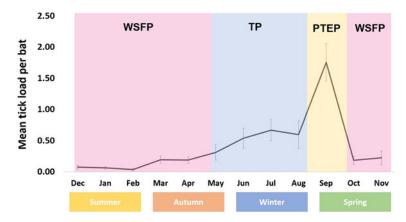


Figure 4. Phenological map of *Argas dewae* annual abundance on its bat hosts (errors bars denote standard error).

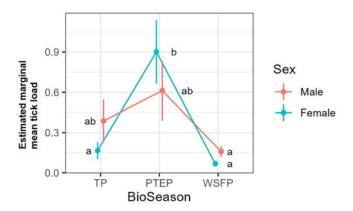


Figure 5. Estimated marginal mean tick loads on Gould's wattled bats by sex over the 3 bioseasons (TP, torpor period; PTEP, post-torpor emergence period; WSFP, warm season foraging period). Values are averaged across sampled sites and ages. Different letters indicate significant differences following Sidak post-hoc pairwise comparisons at α = 0.05.

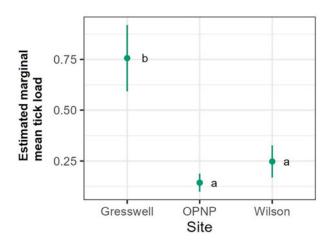


Figure 6. Estimated marginal mean tick loads on Gould's wattled bats across the 3 sampled sites Values are averaged across sexes, ages, and bioseasons. Different letters indicate significant differences following Sidak post-hoc pairwise comparisons at α = 0.05.

hosts, as the abundance of their insect prey during the warmer spring and summer months allows them to meet the energetic demands needed to fuel frequent grooming (Godinho *et al.*, 2013). Although *C. gouldii* use winter torpor in the southern part of their range (Stawski and Currie, 2016), in the northern reaches of their distribution, they are generally active all year and are not torpid during the winter (Chruszcz and Barclay,

2002). It is unclear whether the phenological patterns observed for *A. dewae* in the south mirror those in the northern populations. In other tick species, climate has been shown to have a marked effect on tick activity (Qviller *et al.*, 2014). Therefore, future studies should seek to address this, as the phenology of *A. dewae* may be more flexible than this study suggests.

Although there was no direct effect of host sex on tick load and prevalence, the phenological patterns of A. dewae load did depend on sex: with a significant spike in tick load detected during PTEP only in female bats. The effect of sex on tick load and prevalence in bats is variable but tends to be male biased (Piksa et al., 2014; Kwak et al., 2023; but see: Sándor et al., 2019). This general pattern is consistent with theory that predicts that the expression of male secondary sexual characteristics signals the ability to resist parasites (Balenger and Zuk, 2014) and that the magnitude of this difference should depend on the degree of sexual selection in a species (Moore and Wilson, 2002). Gould's wattled bats show little sexual dimorphism beyond that in overall size in favour of females (Tidemann, 1986) as is common across bats (Muñoz-Romo et al., 2021), although little research effort has been dedicated to this species in this regard. The exact reason for the discrepant phenology of tick load between the sexes remains unclear but could be related to differences in immune function and condition during this period.

Infestation ecology of bat ticks

Although higher parasite loads are often associated with high host densities in roosts (e.g. Christe et al., 2007; Sharifi et al., 2008), in this study they were not. Individual C. gouldii often utilize large numbers of different roosting sites across their range (Godinho et al., 2015, 2020). This tendency allows ticks to disperse across the range of the individual, preventing tick numbers from building up within any single roost. While solitary bats are vulnerable to accumulating large numbers of nidicolous ectoparasites such as A. dewae, particularly when the roost has not been visited frequently, gregarious species may dilute individual parasite loads when parasites can switch hosts. This may explain why lower tick loads were correlated with nest box which had higher numbers of bats. The lower tick prevalence and loads in juvenile bats may be explained by the fact that they are much more abundant during the WSFP, during which tick abundance is far lower than in the PTEP or WHP. Juvenile bats are also commonly encountered with their mothers, which may also act to dilute the ticks present in the roost.

In correlational studies of parasite load, low body condition is often assumed to increase susceptibility to parasites or, inversely, to result from infestation. However, causality in the relationship between parasite load and condition is difficult to ascertain

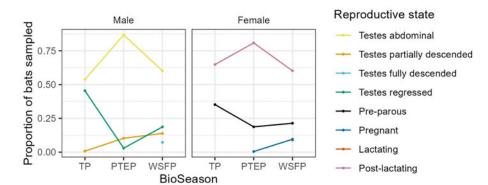


Figure 7. Changes in male and female reproductive states over the bioseasons (TP, torpor period; PTEP, post-torpor emergence period; WSFP, warm season foraging period). Note that the lactating and pregnant female data points largely overlap in the WSFP.

Table 5. Hosts of Dew's bat tick (Argas dewae) reported in the literature

Host family	Host species	Common name	Reference
Vespertilionidae	Chalinolobus dwyeri	Large-eared pied bat	Kaiser and Hoogstraal (1974)
Vespertilionidae	Chalinolobus gouldii	Gould's wattled bat	Kaiser and Hoogstraal (1974)
Vespertilionidae	Falsistrellus tasmaniensis	Eastern false pipistrelle	Kaiser and Hoogstraal (1974)
Vespertilionidae	Nyctophilus geoffroyi	Lesser long-eared bat	Kaiser and Hoogstraal (1974)
Vespertilionidae	Vespadelus vulturnus	Little forest bat	Kaiser and Hoogstraal (1974)
Rhinolophidae	Rhinolophus megaphyllus	Smaller horseshoe bat	Kaiser and Hoogstraal (1974)
Hominidae	Homo sapiens	Human (child in pram)	Kaiser and Hoogstraal (1974)

Table 6. New host records for Dew's bat tick (Argas dewae)

Host family	Host species	Common name	ANIC reference code
Molossidae	Austronomus australis	White-striped free-tailed bat	48 005 284
Vespertilionidae	Chalinolobus morio	Chocolate wattled bat	48 005 281
Vespertilionidae	Myotis macropus	Large-footed myotis	48 005 286
Vespertilionidae	Vespadelus darlingtoni	Large forest bat	48 005 268
Vespertilionidae	Vespadelus regulus	Southern forest bat	48 005 266
Miniopteridae	Miniopterus australis	Little bent-wing bat	48 000 136
Hominidae	Homo sapiens	Human (crawling on clothes)	48 000 139

ANIC, Australian National Insect Collection.

Table 7. New state/territory records within Australia for Argas (Carios) dewae

State/territory	Location	Host species	Date	ANIC reference code
ACT	Kowen Forest	Chalinolobus gouldii	N/A	48 005 265
ACT	Gibraltar Falls	Vespadelus darlingtoni	23 Mar 1987	48 005 269
ACT	Mount Franklin	Nyctophilus geoffroyi	N/A	48 005 272
QLD	The Caves	Miniopterus australis	26 Jul 1974	48 000 136
SA	Kangaroo Island (Karatta)	Vespadelus regulus	14 Apr 1987	48 005 266
SA	Deep Creek Conservation Park	Nyctophilus geoffroyi	16 Apr 1987	48 005 280

 $ACT,\,Australian\,\,Capital\,\,Territory;\,\,SA,\,\,South\,\,Australia;\,\,QLD,\,\,Queensland;\,\,N/A,\,\,not\,\,available.$

(Coulson *et al.*, 2018). In fact, the relationship between these variables can range from positive to negative and may be due to the indirect effects of other environmental factors (Amo *et al.*, 2007; Sanchez *et al.*, 2018). In this study, higher BCI values were associated with greater probabilities of zero tick load, although it

should be noted that other variables such as bioseason and site were much more strongly associated with risk of infestation. This suggests that, while BCI may have some bearing on tick-host ecology, other factors may act as more important determinants of tick load in *C. gouldii*. It is therefore suggested that further studies

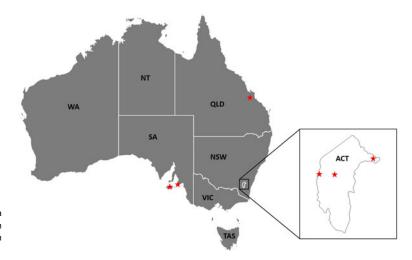


Figure 8. New state and territory records for *Argas dewae* in Australia (QLD, Queensland; NSW, New South Wale; VIC, Victoria, ACT, Australian Capital Territory; TAS, Tasmania; SA, South Australia; WA, Western Australia; NT, Northern Territory).

which manipulate tick load are necessary in this species to reveal the underlying relationships that parasite load and presence have with factors such as host condition, behaviour, habitat and season.

Distribution and hosts

Argas dewae is primarily a parasite of insectivorous bats and appears to tolerate both cave and tree hollow roosting habits in its hosts. Based on previously published records (Kohls and Hoogstraal, 1962; Kaiser and Hoogstraal, 1974), as well as those newly reported here, A. dewae has been collected from 12 bat species from 4 bat families. It has also been found on humans on 2 occasions, though the extent of feeding is unclear, and humans clearly represent atypical interactions.

In this study, the results indicate that the probability of bats carrying any A. dewae ticks can vary significantly between relatively proximate populations. The exact reasons for these between-population differences are unclear but can be associated with both host and environmental factors (Ruiz-Fons et al., 2012). Argas dewae is distributed across most of eastern Australia from as far west as South Australia (Kangaroo Is.) and south into Tasmania, then extends through Victoria, the Australian Capital Territory, New South Wales and into Queensland to just north of Rockhampton (Fig. 8). Distribution records for A. dewae are sparse owing to relatively limited research on the Australian native Argasidae and the specialized ecology of the tick which makes sampling challenging. It is unclear whether the range of A. dewae extends into the Northern Territory or Western Australia, as one of its primary hosts, C. gouldii, also occurs in both of these regions (Churchill, 2008). Although a number of the hosts of A. dewae have ranges which extend into New Guinea (e.g. M. australis) (Kitchener and Suyanto, 2002), it is unknown whether the range of A. dewae also extends outside of Australia. The lesser oriental bat argasid (Argas pusillus) has been recorded on insectivorous bats north of Australia, in New Guinea, but A. dewae has not been reported (Hoogstraal, 1982). This may suggest that A. pusillus is occupying the niche that A. dewae fills in Australia and that competitive exclusion has prevented A. dewae from becoming established in this region.

One Health risk

Phenological data on vectors are important when formulating public health policy or undertaking surveillance efforts. In southern Australia, September may represent a period of higher risk of zoonotic spillover for *A. dewae*, and potentially also *R. japonica*

from this tick. During the PTEP, ticks are significantly more abundant than at any other time of year, corresponding to increased activity of their hosts. The main bat species at the 3 peri-urban habitats sampled in this study, C. gouldii, was the dominant host of A. dewae. Chalinolobus gouldii is well adapted to living in urbanized habitats and is known to roost in ceilings and basements (Dixon and Huxley, 1989; Chruszcz and Barclay, 2002). Therefore, C. gouldii may bring A. dewae into homes from which they may parasitize humans and transmit R. japonica. Notably, interactions between humans and A. dewae to date have rarely been recorded (but see Kaiser and Hoogstraal, 1974). However, shifts and changes in tick or host ecology driven by habitat loss or climate change may increase the likelihood of human-bat-tick interactions and result in future spillover events. To better prepare for such possibilities, more extensive biosurveillance efforts should be directed at elucidating the microbiomes of both A. dewae and C. gouldii; as well as the extent to which A. dewae and C. gouldii cohabitate with humans.

Data availability statement. The data that support the findings of this study are openly available in figshare at http://dx.doi.org/10.26188/27321879.

Acknowledgements. We thank Robert Bender and staff at the La Trobe University Wildlife Sanctuary for help during fieldwork. The authors kindly thank Matt Clancy for the use of his photograph of Gould's Wattled Bat (*Chalinolobus gouldii*) for which he retains full copyright.

Author contributions. Lisa Godinho: hypothesis generation, study design, field data collection, tick specimen collection, data analysis and interpretation, manuscript preparation. Emile van Lieshout: statistical analysis, data interpretation and manuscript preparation. Stephen Griffiths: field data collection, tick specimen collection, data interpretation, manuscript preparation. Mackenzie Kwak: tick specimen imaging and identification, museum data collection of new *A. dewae* host and distribution records, manuscript preparation.

Financial support. Financial support for this study was provided by the Holsworth Wildlife Research Endowment (grant to Lisa Godinho) and Bat Conservation International (grant to Lisa Godinho).

Competing interests. None.

Ethical standards. All animal capture and handling procedures were carried out under permits from the University of Melbourne Animal Ethics Committee (Ethics ID 0701162) and the (then) Department of Environment and Primary Industries, Victoria (Research Permit 10003144).

References

Alkishe AA, Peterson AT and Samy AM (2017) Climate change influences on the potential geographic distribution of the disease vector tick *Ixodes ricinus*. *PLoS ONE* **12**, e0189092.

- Amo L, Lopez P and Martin J (2007) Habitat deterioration affects antipredatory behavior, body condition, and parasite load of female *Psammodromus algirus* lizards. *Canadian Journal of Zoology* **85**, 743–751.
- Ash A, Elliot A, Godfrey S, Burmej H, Abdad MY, Northover A, Wayne A, Morris K, Clode P, Lymbery A and Thompson RA (2017) Morphological and molecular description of *Ixodes woyliei* n. sp. (Ixodidae) with consideration for co-extinction with its critically endangered marsupial host. *Parasite Vector* 10, e70.
- Balenger SL and Zuk M (2014) Testing the Hamilton–Zuk hypothesis: past, present, and future. *American Zoologist* 54, 601–613.
- Baneth G (2014) Tick-borne infections of animals and humans: a common ground. *International Journal for Parasitology* 44, 591–596.
- Bender R (2011) Bat roost boxes at Organ Pipes National Park, Victoria: seasonal and annual usage patterns. In Law L, Eby P, Lunney D and Lumsden L (eds), *The Biology and Conservation of Australasian Bats*. Sydney: Royal Zoological Society of New South Wales, pp. 443–459.
- Borşan SD, Toma-Naic A, Péter Á, Sándor AD, Peştean C and Mihalca AD (2020) Impact of abiotic factors, habitat type and urban wildlife on the ecology of hard ticks (Acari: Ixodidae) in urban and peri-urban habitats. *Parasite Vector* **13**, 1–17.
- Brackney DE and Armstrong PM (2016) Transmission and evolution of tick-borne viruses. *Current Opinion in Virology* **21**, 67–74.
- Buczek W, Buczek AM, Bartosik K and Buczek A (2020) Comparison of skin lesions caused by *Ixodes ricinus* ticks and *Lipoptena cervi* deer keds infesting humans in the natural environment. *International Journal of Environmental Research and Public Health* 17, e3316.
- Bush AO, Lafferty KD, Lotz J and Shostak A (1997) Parasitology meets ecology on its own terms: Margolis et al revisited. Journal of Parasitology 83, 575–583.
- Carlson CJ, Dallas TA, Alexander LW, Phelan AL and Phillips AJ (2020)
 What would it take to describe the global diversity of parasites?

 Proceedings of the Royal Society B: Biological Sciences 287, 20201841.
- Chapman BR and George JE (1991) The effects of ectoparasites on cliff swallow growth and survival. In Zuk M and Loye JE (eds), Bird-Parasite Interactions: Ecology, Evolution, and Behaviour. Oxford, UK: online edn. Oxford Academic, pp. 101–159. https://doi.org/10.1093/oso/9780198577386.003.0004 (accessed 31 October 2023).
- Christe P, Glaizot O, Evanno G, Bruyndonckx N, Devevey G, Yannic G, Patthey P, Maeder A, Vogel P and Arlettaz R (2007) Host sex and ectoparasites choice: preference for, and higher survival on female hosts. *Journal of Animal Ecology* 76, 703–710.
- Chruszcz B and Barclay RM (2002) Chalinolobus gouldii. Mammalian Species 2002, 1–4.
- Churchill S (2008) Australian Bats, 2nd Edn. Sydney: Allen and Unwin.
- Clayton DH, Lee PLM, Tompkins DM and Brodie III ED (1999) Reciprocal natural selection on host-parasite phenotypes. *The American Naturalist* 154, 261–270. https://doi.org/10.1086/303237
- Coulson G, Cripps JK, Garnick S, Bristow V and Beveridge I (2018) Parasite insight: assessing fitness costs, infection risks and foraging benefits relating to gastrointestinal nematodes in wild mammalian herbivores. *Philosophy Transactions Royal Society B Biological Sciences* 373, e20170197.
- Dixon JM and Huxley L (1989) Observations on a maternity colony of Gould's wattled bat *Chalinolobus gouldii* (Chiroptera: Vespertilionidae). *Mammalia* 53, 395–414.
- Dougherty LR, Rovenolt F, Luyet A, Jokela J and Stephenson JF (2023)
 Ornaments indicate parasite load only if they are dynamic or parasites are contagious. *Evolution Letters* 7, 176–190.
- Edwards G (1974) Organ Pipes National Park a study in applied conservation. Victorian Resources 16(1), 21–25.
- Egan SL, Loh SM, Banks PB, Gillett A, Ahlstrom L, Ryan UM, Irwin PJ and Oskam CL (2020) Bacterial community profiling highlights complex diversity and novel organisms in wildlife ticks. *Ticks and Tick-borne Diseases* 11, e101407.
- Evans L and Lumsden LF (2011) A comparison of the roosting behaviour of Gould's wattled bats (*Chalinolobus gouldii*) using bat boxes and tree hollows. In Law L, Eby P, Lunney D and Lumsden L (eds), *The Biology and Conservation of Australasian Bats*. Sydney: Royal Zoological Society of New South Wales, pp. 288–296.
- Evans NJ, Bown K, Timofte D, Simpson VR and Birtles RJ (2009) Fatal borreliosis in bat caused by relapsing fever spirochete, United Kingdom. *Emerging Infectious Diseases* 15, e1331.
- Godinho LN, Cripps JK, Coulson G and Lumsden LF (2013) The effect of ectoparasites on the grooming behaviour of Gould's wattled bat

- (Chalinolobus gouldii): an experimental study. Acta Chiroptologica 15, 463-472.
- Godinho LN, Lumsden LF, Coulson G and Griffiths SR (2015) Network analysis reveals cryptic seasonal patterns of association in Gould's wattled bats (*Chalinolobus gouldii*) roosting in bat-boxes. *Behaviour* **152**, 2079–2105.
- Godinho LN, Lumsden LF, Coulson G and Griffiths SR (2020) Flexible roost selection by Gould's wattled bats (*Chalinolobus gouldii*) using bat boxes in an urban landscape. *Australian Journal of Zoology* 67, 269–280.
- Griffiths SR, Bender R, Godinho LN, Lentini PE, Lumsden LF and Robert KA (2017) Bat boxes are not a silver bullet conservation tool. *Mammal Review* 47, 261–265.
- Griffiths SR, Lentini PE, Bender R, Irvine R, Godinho LN, Visintin C, Eastick DL, Robert KA and Lumsden LF (2019) Long-term monitoring suggests bat boxes alter local bat community structure. Australian Mammalogy 41, 273–278.
- **Griffiths SR, Lumsden LF, Robert KA and Lentini PE** (2020) Nest boxes do not cause a shift in bat community composition in an urbanised landscape. *Scientific Reports* **10**, e6210.
- **Heath AC and Palma RL** (2017) A new species of tick (Acari: Ixodidae) from seabirds in New Zealand and Australia, previously misidentified as *Ixodes eudyptidis. Zootaxa* **4324**, 285–314.
- Hoogstraal H (1982) Ticks (Acari: Ixodoidea): a preliminary study.
 Biogeography and Ecology of New Guinea Part One-Seven. Dordrecht:
 Springer, pp. 537–544.
- Hudson PJ, Dobson AP and Lafferty KD (2006) Is a healthy ecosystem one that is rich in parasites? *Trends in Ecology & Evolution* 21, 381–385.
- Humphery-Smith I, Thong YH, Moorhouse D, Creevey C, Gauci M and Stone B (1991) Reactions to argasid tick bites by island residents on the Great Barrier Reef. *The Medical Journal of Australia* 155, 181–186.
- Irvine R and Bender R (1997) Introduction of the Sugar Glider, Petaurus breviceps, into re-established forest of the Organ Pipes National Park, Victoria. The Victorian Naturalist 114(5), 230–239.
- Izzard L, Chung M, Hotopp JD, Vincent G, Paris D, Graves S and Stenos J (2018) Isolation of a divergent strain of *Rickettsia japonica* from Dew's Australian bat Argasid ticks (*Argas* (*Carios*) dewae) in Victoria, Australia. *Ticks and Tick-borne Diseases* 9, 1484–1488.
- Jones CR, Brunner JL, Scoles GA and Owen JP (2015) Factors affecting larval tick feeding success: host, density and time. *Parasites & Vectors* 8, 340.
- Kaiser MN and Hoogstraal H (1974) Bat ticks of the genus Argas (Ixodoidea: Argasidae). 9. A. (Carios) dewae, new species, from New South Wales, Tasmania and Victoria Australia. Annals of the Entomological Society of America 67, 231–237.
- **Kitchener DJ and Suyanto A** (2002) Morphological variation in *Miniopterus pusillus* and *M. australis* (sensu Hill 1992) in southeastern Asia, New Guinea and Australia. *Records West Australian Museum* **21**, 9–34.
- Kohls GM and Hoogstraal H (1962) Bat ticks of the genus Argas (Ixodoidea, Argasidae) 4. A. (Carios) australiensis n. sp. from Australia. Annals of the Entomological Society of America 55, 555–559.
- Kwak ML (2018) The first records of human infestation by the hard tick *Ixodes (Endopalpiger) australiensis* (Acari: Ixodidae), with a review of human infestation by ticks in Australia. *Experimental and Applied Acarology* 74, 185–190.
- Kwak M, Somerville C and van Nunen S (2018a) A novel Australian tick *Ixodes* (*Endopalpiger*) australiensis inducing mammalian meat allergy after tick bite. Asia Pacific Allergy 8, e31.
- Kwak ML, Madden C and Wicker L (2018b) *Ixodes heathi* n. sp.(Acari: Ixodidae), a co-endangered tick from the critically endangered mountain pygmy possum (*Burramys parvus*), with notes on its biology and conservation. *Experimental and Applied Acarology* 76, 413–419.
- Kwak MI, Hitch AT, Borthwick SA, Low DHW, Markowsky G, McInnes D, Smith GJD, Nakao R and Mendenhall IH (2023) Host, season, habitat and climatic factors as drivers of Asian rodent tick (*Ixodes granulatus*) (Acari: Ixodidae) occurrence and abundance in Southeast Asia. Acta Tropica 246, 106992.
- Lehmann T (1993) Ectoparasites: direct impact on host fitness. Parasitology Today 9, 8–13.
- Luguterah A and Lawer EA (2015) Effect of dietary guild (frugivory and insectivory) and other host characteristics on ectoparasite abundance (mite and nycteribiid) of chiropterans. Folia Parasitologica 62, 021.
- Mahara F (1997) Japanese spotted fever: report of 31 cases and review of the literature. *Emerging Infectious Diseases* 3, 105.
- Mans BJ, Kelava S, Pienaar R, Featherston J, de Castro MH, Quetglas J, Reeves WK, Durden LA, Miller MM, Laverty TM and Shao R (2021)

- Nuclear (18S-28S rRNA) and mitochondrial genome markers of *Carios* (*Carios*) vespertilionis (Argasidae) support *Carios* Latreille, 1796 as a lineage embedded in the Ornithodorinae: re-classification of the *Carios* sensu Klompen and Oliver (1993) clade into its respective subgenera. *Ticks and Tick-borne Diseases* 12, e101688.
- McLaughlin RF and Addison EM (1986) Tick (Dermacentor albipictus)-induced winter hair-loss in captive moose (Alces alces). Journal of Wildlife Diseases 22, 502–510.
- Misof B, Liu S, Meusemann K, Peters RS, Donath A, Mayer C, Frandsen PB, Ware J, Flouri T, Beutel RG and Niehuis O (2014) Phylogenomics resolves the timing and pattern of insect evolution. *Science* **346**, 763–767.
- Moore SL and Wilson K (2002) Parasites as a viability cost of sexual selection in natural populations of mammals. Science 297, 2015–2018.
- Muñoz-Romo M, Page RA and Kunz TH (2021) Redefining the study of sexual dimorphism in bats: following the odour trail. Mammal Review 51, 155–177.
- Ostfeld RS, Levi T, Keesing F, Oggenfuss K and Canham CD (2018) Tick-borne disease risk in a forest food web. *Ecology* 99, 1562–1573.
- Paules CI, Marston HD, Bloom ME and Fauci AS (2018) Tickborne diseases confronting a growing threat. New England Journal of Medicine 379, 701–703.
- Pienaar R, Neitz AW and Mans BJ (2018) Tick paralysis: solving an enigma. Veterinary Science 5, e53.
- Piksa K, Górz A, Nowak-Chmura M and Siuda K (2014) The patterns of seasonal activity of *Ixodes vespertilionis* (Acari: Ixodidae) on *Rhinolophus hipposideros* in nursery colonies. *Ticks and Tick-borne Diseases* 5, 69–74.
- Pollock NB, Vredevoe LK and Taylor EN (2012) How do host sex and reproductive state affect host preference and feeding duration of ticks? Parasitology Research 111, 897–907.
- Poulin R and Morand S (2000) The diversity of parasites. The Quarterly Review of Biology 75, 277–293.
- **Qviller L, Grøva L, Viljugrein H, Klingen I and Mysterud A** (2014) Temporal pattern of questing tick *Ixodes ricinus* density at differing elevations in the coastal region of western Norway. *Parasite Vector* 7, 1–12.
- Racey PA (1974) Ageing and assessment of reproductive status of pipistrelle bats, Pipistrellus pipistrellus. Journal of Zoology, London 174, 264–271.
- R Core Team (2022) R: A Language and Environment for Statistical Computing. Vienna, Austria: R Foundation for Statistical Computing.
- Rhodes JR (2015) Mixture models for overdispersed data. In Fox GA, Negrete-Yankelevich S and Sosa VJ (eds), *Ecological Statistics: Contemporary Theory and Application*, online edn. Oxford: Oxford Academic, pp. 284–308. https://doi.org/10.1093/acprof:oso/9780199672547.003.0013.

- Ruiz-Fons F, Fernández-de-Mera IG, Acevedo P, Gortázar C and de la Fuente J (2012) Factors driving the abundance of *Ixodes ricinus* ticks and the prevalence of zoonotic *I. ricinus*-borne pathogens in natural foci. *Applied and Environmental Microbiology* 78, 2669–2676.
- Sánchez CA, Becker DJ, Teitelbaum CS, Barriga P, Brown LM, Majewska AA, Hall RJ and Altizer S (2018) On the relationship between body condition and parasite infection in wildlife: a review and meta-analysis. *Ecology Letters* 21, 1869–1884.
- Sanderson KJ, Jaeger DA, Bonner JF and Jansen L (2006) Activity patterns of bats at house roosts near Adelaide. Australian Mammalogy 28, 137–145.
- Sándor AD, Corduneanu A, Péter Á, Mihalca AD, Barti L, Csősz I, Szőke K and Hornok S (2019) Bats and ticks: host selection and seasonality of batspecialist ticks in Eastern Europe. *Parasite Vector* 12, 1–10.
- Sarwar M (2017) Status of argasid (soft) ticks (Acari: Parasitiformes: Argasidae) in relation to transmission of human pathogens. *International Journal of Vaccines and Vaccination* 4, 00089.
- Schulte-Hostedde AI, Zinner B, Millar JS and Hickling GJ (2005) Restitution of mass-size residuals: validating body condition indices. *Ecology* 86, 155–163.
- Sharifi M, Mozafari F, Taghinezhad N and Javanbakht H (2008) Variation in ectoparasite load reflects life history traits in the lesser mouse-eared bat Myotis blythii (Chiroptera: Vespertilionidae) in western Iran. Journal of Parasitology 94, 622–625.
- Stawski C and Currie SE (2016) Effect of roost choice on winter torpor patterns of a free-ranging insectivorous bat. Australian Journal of Zoology 64, 132–137
- **Tidemann CR** (1986) Morphological variation in Australian and island populations of Gould's wattled bat, *Chalinolobus gouldii* (Gray) (Chiroptera, Vespertilionidae). *Australian Journal of Zoology* **34**, 503–514.
- Turbill C (2006) Thermoregulatory behavior of tree-roosting chocolate wattled bats (Chalinolobus morio) during summer and winter. Journal of Mammalogy 87, 318–323.
- Turbill C (2008) Winter activity of Australian tree-roosting bats: influence of temperature and climatic patterns. *Journal of Zoology* 276, 285–290.
- Watson MJ (2013) What drives population-level effects of parasites? Meta-analysis meets life-history. International Journal for Parasitology: Parasites and Wildlife 2, 190–196.
- Willis CKR and Brigham RM (2007) Social thermoregulation exerts more influence than microclimate on forest roost preferences by a cavity-dwelling bat. Behavioral Ecology and Sociobiology 62, 97–108.
- Zeileis A, Kleiber C and Jackman S (2008) Regression models for count data. R. Journal of Statistical Software 27(8), 1–25.